

Ohio Attorney General's Office Bureau of Criminal Investigation

Investigative Report



Officer-Involved Critical Incident - 914 Salt Spring Road, Youngstown, Ohio 44509



Investigative Activity: Records Obtained, Records Reviewed

Involves: Officer Tom Schneeman

Activity Date: April 14, 2022 Activity Location: BCI Youngstown

Authoring Agent: Special Agent Al Bansky #115

Narrative:

On April 8, 2022, Ohio Bureau of Criminal Investigation (BCI) Special Agent (SA) Al Bansky (Bansky) received the personnel file for Officer Tom Schneeman (Schneeman) from Struthers Police Department (Chief Tim Roddy). SA Bansky reviewed the personnel file and noted the following:

The personnel file consisted of 127 pages. Schneeman was placed on paid administrative leave, presumably as the result of the officer-involved shooting.

Schneeman had several letters of minor disciplinary action in his file, along with several letters of commendations. No discipline or complaints related to the use of force were observed in the documentation received.

Note: Schneeman was involved in another officer-involved critical incident in August 2021. This incident is still currently under review (BCI investigation) with the Mahoning County Prosecutor's Office.

On April 27, 2022, SA Bansky received the results of the drug screen performed on Schneeman on April 2, 2022, at 11:32 hours, at E-Screen. The records indicted a result of "Negative."

The personnel file and drug screen records were attached to this report. Please refer to the attachments for further details.

Struthers Municipal Building 6 Elm Street Struthers, Ohio 44471 Phone: (330) 755-9849 Fax: (330) 755-0540 policechief@cityofstruthers.com www.cityofstruthers.com



Struthers Police Department

September 9, 2021

To: Patrolman R. T. Schneeman

Fr: Chief R. T. Roddy Re: Administrative Leave

Patrolman Schneeman,

On Wednesday, September 8, 2021 you participated in an official assessment conducted by a licensed therapist from Meridian Health Services.

I received a basic report for that assessment which recommends your return to full duty responsibilities. However, you are reminded that in the event any issues arise from this incident, you are to report to me immediately so you can be assisted at once.

You are returned to full status; I will provide you with the necessary equipment and schedule for you to return to duty on your next scheduled shift.

Struthers Municipal Building 6 Elm Street Struthers, Ohio 44471 Phone: (330) 755-9849 Fax: (330) 755-0540 policechief@cityofstruthers.com www.cityofstruthers.com



Struthers Police Department

May 4, 2021

To: Patrolman R. T. Schneeman

Fr: Chief R. T. Roddy Re: 20 Walnut Street

Ptl. Schneeman,

I had the occasion to speak with Mr. Beck from 20 Walnut Street today when he came in to get a copy of his report. As he was speaking to Ptl. Fedorek I overheard him state that the officer that came to his house told him that he didn't need to file a report, just go to Knuckle Buster and pick up your bike. Then he stated that the officer told him that there shouldn't be any charge on it.

I remember speaking to you and you said you went to the house and the victim said that he didn't want to file a report. So, which is correct?

Also, in the narrative of the report that you filed, you state "Chief Roddy contacted me advising he would like a formal report on file for an investigation."

Should I add my own narrative to the report that states, because Ptl. Schneeman didn't complete a report correctly when he had a chance to, Chief Roddy had to explain to Ptl. Schneeman why doing a report of a theft is important.

The police department does not speak for any outside entity that we deal with. We do not give prices nor do we offer favors on behalf of vendors.

Do your job the correct way the first time and I will not have to write letters to you about it.

Chief Roddy

Struthers Municipal Building 6 Elm Street Struthers, Ohio 44471 Phone: (330) 755-9849 Fax: (330) 755-0540 policechief@cityofstruthers.com www.cityofstruthers.com



Struthers Police Department

February 22, 2021

To: Patrolman R. T. Schneeman

Fr: Chief R. T. Roddy Re: Conduct while on duty

Ptl. Schneeman,

In December 2020, the Safety Service Director and then Myself both approached you about a complaint that was given to us in reference to you bringing a video game console into the station and playing while on your lunch break. Both the SSD and myself were satisfied with your response that it would not occur again.

On Sunday, February 21, 2020 at 6:30pm, I arrived on station and found you in the Dispatch Center, out of uniform, playing on your video game console. That is in direct violation of what we discussed and our policy.

I am taking 24 hours of Training A.T. from your books and I am suspending you from all work with the Mahoning Valley Drug Task Force until further notice.



Struthers Police Department

February 18, 2021

To: Patrolman R. T. Schneeman

Fr: Chief R. T. Roddy Re: Officer Activity

Ptl. Schneeman,

Below is a listing of your activity since August. This was compiled from the Shift Activity Sheets submitted daily.

The numbers show that you make a bunch of traffic stops. They also show that you don't write a lot of tickets. We get dozens of complaints about speeding, yet the numbers don't reflect enforcement. I like the fact that we as police officers have discretion, but we also have a job to do.

You can do better and I know you will.

	OFFICER	CALLS	REPORTS	STOPS	CITATIONS	
AUG	SCHNEEMAN	26	4	26	10	
SEPT	SCHNEEMAN	42	13	42	9	
ОСТ	SCHNEEMAN	61	18	25	6	
NOV	SCHNEEMAN	31	15	13	0	
DEC	SCHNEEMAN	43	14	22	1	
		203	64	128	26	
JAN	SCHNEEMAN	41	13	48	2	

Struthers Municipal Building 6 Elm Street Struthers, Ohio 44471 Phone: (330) 755-9849 Fax: (330) 755-0540 policechief@cityofstruthers.com www.cityofstruthers.com



Struthers Police Department

September 9, 2020

SAC Eric B. Smith Federal Bureau of Investigation 1501 Lakeside Avenue Cleveland, Ohio 44144

Re: Title 18 Deputation of Officer Richard T. Schneeman

Dear SAC Smith,

Please be advised that I am aware of and in agreement with Officer Richard T. Schneeman participating in the Mahoning Valley Violent Crimes Task Force. There are no pending Internal Affairs issues with Officer Richard T. Schneeman. He has no Internal Affairs matters under review, and there is nothing in his Internal Affairs File that would preclude his participation in the task force.

Thank you for your attention to this matter. If you have any questions or need further information, please contact me.

Respectfully,

R. T. Roddy Chief of Police Phone: (330) 755-9849 Fax: (330) 755-0540 policechief@cityofstruthers.com www.cityofstruthers.com



Struthers Police Department

October 02, 2019

To: Ptl. R. Thomas Schneeman

Fr: Chief R. T. Roddy Re: Burglary Arrest

Ptl. Schneeman,

I would like to congratulate you on a job well done. You were working the turn on September 30, 2019. When the call of a possible break in on 9th Street. You and Ptl. Cramer responded quickly and arrived at the residence when the suspects were still in the house.

You and Ptl. Cramer approached the house, heard people inside and acted quickly to stop them. The two inside exited through a window and you captured one of them at the scene.

Through investigation the other involved suspects were identified and charges are forthcoming on all involved.

The actions you took, and the speed in which it was done, prohibited any further damage or theft from the residence.

The professionalism and quick thinking that you displayed made it apparent that you truly care for the citizens that you protect and serve.

I am proud to work with you



Struthers Municipal Building 6 Elm Street Struthers, Ohio 44471 Phone: (330) 755-9849 Fax: (330) 755-0540 policechief@cityofstruthers.com www.cityofstruthers.com



Struthers Police Department

June 24, 2019

To: Patrolman Richard T. Schneeman

Fr: Chief R. T. Roddy

Re: Directive Acknowledgement

Ptl. Schneeman,

On May 30, 2019 I issued Directive 60.131 Officer Court Appearances. As of this date, June 24, 2019, you have not acknowledged the directive. It has been 25 days that the directive has been issued.

I want you to look at the paper attached to the directive. It is from the Prosecutor's Office. It shows the officers that missed court appearances for the first half of the year. Your name is not on there.

Are you not acknowledging in protest or did you just forget? If you have an issue with this, please see me or the Prosecutor.

Struthers Municipal Building 6 Elm Street Struthers, Ohio 44471 Phone: (330) 755-9849 Fax: (330) 755-0540 policechief@cityofstruthers.com www.cityofstruthers.com



Struthers Police Department

February 15, 2019

To: Patrolman Richard T. Schneeman

Fr: Chief R. T. Roddy

Re: Complaint

Ptl. Schneeman,

I received a complaint that the Safety Director received from Mr. Lawrence Gaia. The complaint was about a traffic stop that occurred on Sixth Street on November 8, 2018.

I have attached a copy of the citation for your review. Submit a written explanation of the incident to me as soon as possible.

Struthers Municipal Building 6 Elm Street Struthers, Ohio 44471 Phone: (330) 755-9849 Fax: (330) 755-0540 policechief@cityofstruthers.com www.cityofstruthers.com



Struthers Police Department

February 12, 2019

To: Patrolman Richard T. Schneeman

Fr: Chief R. T. Roddy Re: Damage to Cruiser

Ptl. Schneeman,

Sometime during your shift on Saturday, January 26, 2019 you had occasion to be in the CVS parking lot on Youngstown – Poland Road. You operated your cruiser in a manner that caused damage to the tire, the control arm, and the subframe needed adjusted. The vehicle needed to be towed to the repair shop.

I didn't learn about this damage from you or the Officer in Charge of the turn, I learned about it from the repair shop. Then, last week I questioned you about it and the only remark I received was that Ptl. Haus would take care of notification. He didn't!

Attached to this letter you will find the bill from Knucklebusters. The damage you caused cost \$580. This cannot occur anymore.

For this infraction I am removing Eight (8) hours of Training A.T. from your total and I am removing another Four (4) hours for not reporting the damage to me in person or by letter. This amount pales in comparison to the amount of money that your driving has costed this vehicle.

Struthers Municipal Building 6 Elm Street Struthers, Ohio 44471 Phone: (330) 755-9849 Fax: (330) 755-0540 policechief@cityofstruthers.com www.cityofstruthers.com



Struthers Police Department

August 1, 2018

To: Ptl. R. Thomas Schneeman

Fr: Chief R. T. Roddy

Re: Crisis Intervention Training (CIT)

Ptl. Schneeman,

On Monday, October 29, 2018 you will be attending Crisis Intervention Training with Ptl. Patton. This training will be on the 29th through the 2nd of November. This training is being put on by the Mahoning County Mental Health and Recovery Board.

This is vital training for officers. We are currently in the process of qualifying all officers in CIT training.

As soon as I receive more information regarding the location of the training I will pass that along to you and Ptl. Patton.

Struthers Municipal Building 6 Elm Street Struthers, Ohio 44471 Phone: (330) 755-9849 Fax: (330) 755-0540 policechief@cityofstruthers.com www.cityofstruthers.com



Struthers Police Department

July 16, 2018

To: Ptl. R. Thomas Schneeman

Fr: Chief R. T. Roddy Re: Damage to tire

Ptl. Schneeman,

I have received your letter in reference to the damage done to the right rear tire of cruiser #74. I commend you for notifying me on the damage. However, it doesn't remove the fact that over the past month you have caused damage to two tires, one rim and the under carriage of a cruiser.

I checked the damage to the tire at Knucklebusters and the side wall of the tire was damaged and split. It appeared as if you may have struck a curb with the tire,

The most unfortunate part of this scenario is that cruiser #74 just had four brand new tires put onto the vehicle last week. So, the tire you damaged didn't even have 500 miles on it!

I am taking four (4) hours Accumulated Time from your account for this action. Should you have any questions or concerns regarding this, please contact me.

Struthers Municipal Building 6 Elm Street Struthers, Ohio 44471 Phone: (330) 755-9849 Fax: (330) 755-0540 policechief@cityofstruthers.com www.cityofstruthers.com



Struthers Police Department

December 28, 2017

To: Ptl. R. T. Schneeman Fr: Chief R. T. Roddy

Re: Methamphetamine Lab at 28 Moore Street

Ptl. Schneeman,

You were the Dispatcher of a turn in which a tip was phoned in about a suspected Meth lab in the city. You handled the caller in a respectful manner and you gathered the information that was provided. You further questioned the caller and was able to get information to forward to the drug officer.

You followed procedure and did exactly what is supposed to be done. Because of your knowledge of the hazards of such crimes your actions brought about an investigation by the Drug Task Force in which a meth lab was shut down in the city.

I would like to congratulate you on a job well done. This is an incident that could have been far different if you and other officers involved would have taken a negative response to the problem.



THIS ACKNOWLEDGES THAT

Ptl. R. T. Schneeman

DID AN OUTSTANDING JOB IN THE:

Investigation, arrest and prosecution of suspects involved in a Methamphetamine lab at 28 Moore Street in he City of Struthers.







Phone: (330) 755-9849 Fax: (330) 755-0540 policechief@cityofstruthers.com www.cityofstruthers.com



Struthers Police Department

June 01, 2017

To: Safety Director Edward H. Wildes

Fr: Chief R.T. Roddy

Re: Hiring of Part Time Dispatcher

Safety Director Wildes,

Reserve Officer Richard Thomas Schneeman has completed his dispatch training. He has shown proficiency in all areas and is learning more each day he works.

He has completed all necessary paperwork required by the Auditor's office and the only remaining item is an official letter from your office signifying that he has been hired as a Part Time Dispatcher.

Should you have any questions regarding this, please contact me.

Richard T. Schneeman 2912 Algonquin Drive Poland, Ohio 44514 D.O.B.: 08-02-1988

Struthers Municipal Building 6 Elm Street Struthers, Ohio 44471 Phone: (330) 755-9849 Fax: (330) 755-0540 policechief@cityofstruthers.com www.cityofstruthers.com



Struthers Police Department

February 12, 2019

To: Patrolman Richard T. Schneeman

Fr: Chief R. T. Roddy Re: Damage to Cruiser

Ptl. Schneeman,

Sometime during your shift on Saturday, January 26, 2019 you had occasion to be in the CVS parking lot on Youngstown – Poland Road. You operated your cruiser in a manner that caused damage to the tire, the control arm, and the subframe needed adjusted. The vehicle needed to be towed to the repair shop.

I didn't learn about this damage from you or the Officer in Charge of the turn, I learned about it from the repair shop. Then, last week I questioned you about it and the only remark I received was that Ptl. Haus would take care of notification. He didn't!

Attached to this letter you will find the bill from Knucklebusters. The damage you caused cost \$580. This cannot occur anymore.

For this infraction I am removing Eight (8) hours of Training A.T. from your total and I am removing another Four (4) hours for not reporting the damage to me in person or by letter. This amount pales in comparison to the amount of money that your driving has costed this vehicle.

To: Chief Tim Roddy

From: Patrolman Tommy Schneeman

Subject: Patrol Unit 76

On 06/24/2018, while on routine patrol of the city, Officer Cramer advised over the air on the radio that a juvenile male ran from him at Main St and Bridge St. During the course of the investigation the security guard at Astro Shapes advised myself and Officer Cramer that an employee observed the male running north through the employee parking lot. I decided to search the area under the Bridge St Bridge in an attempt to locate the male. As I was under the bridge turning around to search another area, my front passenger side wheel struck the rail road track puncturing the tire and denting the rim. At that time I moved my vehicle away from the rail road tracks onto the road next to the waste water plant near the bottom of the bridge and parked it so the rim would receive no further damage. I called Captain Leonard and advised him of the mishap, he instructed me to call the desk and have Dispatcher Zori call for a tow truck. I did just that and unit 76 was transported to Knuckle Busters. If you have any questions regarding the incident please feel free to call me at any time.

Patrolman Tommy Schneeman #1091



Struthers Police Department

July 16, 2018

To: Ptl. R. Thomas Schneeman

Fr: Chief R. T. Roddy Re: Damage to tire

Ptl. Schneeman,

I have received your letter in reference to the damage done to the right rear tire of cruiser #74. I commend you for notifying me on the damage. However, it doesn't remove the fact that over the past month you have caused damage to two tires, one rim and the under carriage of a cruiser.

I checked the damage to the tire at Knucklebusters and the side wall of the tire was damaged and split. It appeared as if you may have struck a curb with the tire,

The most unfortunate part of this scenario is that cruiser #74 just had four brand new tires put onto the vehicle last week. So, the tire you damaged didn't even have 500 miles on it!

I am taking four (4) hours Accumulated Time from your account for this action. Should you have any questions or concerns regarding this, please contact me.

Struthers Municipal Building 6 Elm Street Struthers, Ohio 44471 Phone: (330) 755-9849 Fax: (330) 755-0540 policechief@cityofstruthers.com www.cityofstruthers.com



Struthers Police Department

April 5, 2019

To: Officers Ritter, Cramer, George, and Schneeman

Fr: Chief R. T. Roddy

Re: OVI Checkpoint and OVI Blitz

Officers,

The OVI Task Force principals have been to be vigilant in reducing impaired drivers on the streets of Mahoning County. The main focus of this program is the participation of agencies in the County at checkpoints.

The checkpoint is the visual arm of this program. The part that gets the Federal funding and the part that provides each of you with the opportunity to work extra and the opportunity to make overtime money.

The Canfield Police Department holds the Grant for this program and they were gracious enough to allow the Struthers Police Department to participate in the OVI Checkpoint Enforcement as well as hosting our own Blitz campaign locally.

Due to lack of participation in the OVI Checkpoint by officers of the Struthers Police Department, I am suspending the Blitz/Local part of this program until which time the officers of the Struthers Police Department participate fully in the OVI Checkpoint to a satisfactory level.

Certificate of Attendance

Mahoning Valley Law Enforcement Executives Association

PAUL BUTLER PRESENTATIONS, LLC

"LEADERSHIP FOR A LIFETIME: HOW THE PAST PREPARES US FOR THE FUTURE"

AND

MAHONING COUNTY PROSECUTORS OFFICE

"LEGAL UPDATE"

Presented to

Ptl. Richard Schneeman Struthers PD

Held at Mill Creek Metroparks Farm this 10th Day of December, 2018

Chief Greg Taillon, Jackson Twp. PD

Chief Chuck Colucci, Canfield PD

President, MVLEEA

Vice President, MVLEEA

OF ACHIEVEMENT CERTIFICATE



This certificate is awarded to

OFFICER RICHARD T. SCHNEEMAN

In Recognition of Successful Completion of CIT Training

Mental Health & Recovery Board Mahoning County


Duane J. Piccirilli, Executive Director

Atty. Wm. Scott Fowler, Board Chairman

November 2, 2018

November 2, 2018

MANNANNANNANNANNANNANNANNANNANNANNAN





OHIO PEACE OFFICER TRAINING COMMISSION

THE OFFICE OF THE ATTORNEY GENERAL

This is to certify that

Richard Thomas Schneeman

has completed the Ohio Peace Officer Basic Training Program

Conducted by Kent State University

Awarded on July 17, 2017



Mary E. Davis, Executive Director Ohio Peace Officer Training Commission

BAS16-078 170815

Mike DeWine
Attorney General

Vernon P. Stanforth, Chairperson Ohio Peace Officer Training Commission OHIO TACTICAL OFFICERS ASSOCIATION

This certificate is awarded to

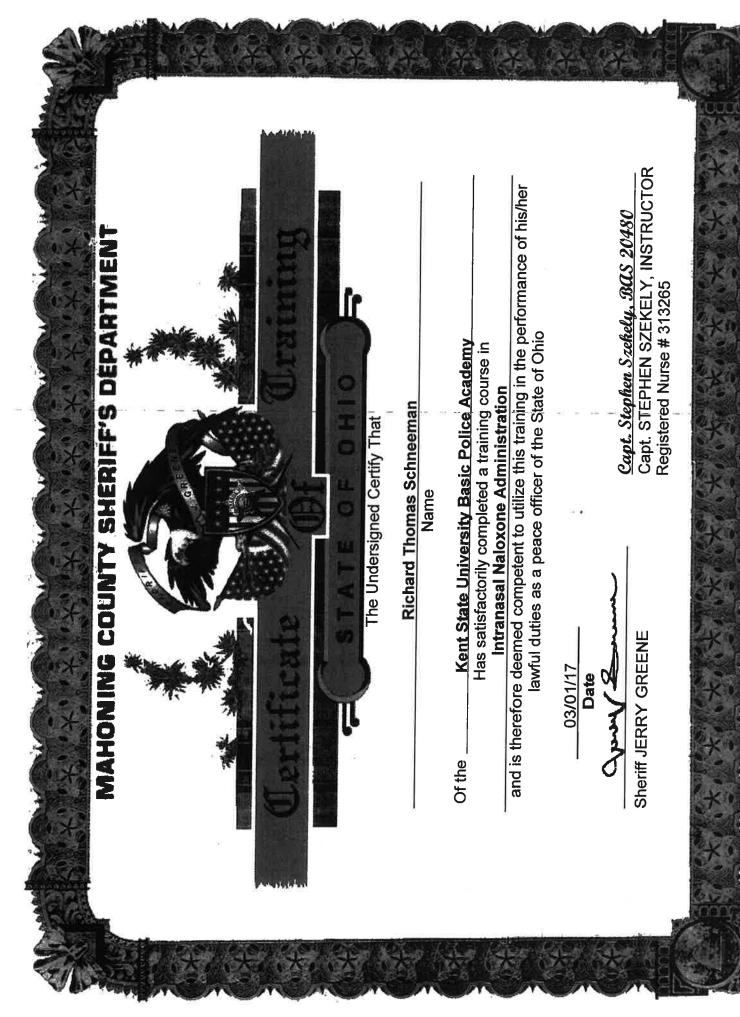
Richard Schneeman

training cadre for the Ohio Tactical Officers Association, in the below listed course has successfully completed the required course of study approved by the

BASIC SWAT / TACTICAL OPERATOR (40-HOURS) AUGUST 19 - 23, 2019



Patrick Fiorilli
President
Ohio Tactical Officers Association



POLICE ACADEMY



This certificate presented to

Richard Thomas Schneeman

Has successfully completed two (2) hours of training in

Unit 8 - Topic 2 Companion Animal Encounters

Ohio Peace Officer Basic Training Academy BAS 16-078

Robert J. Altier, BTC0424

Commander/Instructor

03/09/17

DATE





STATE OF OHIO Certificate of Completion

This is to certify that

Richard Thomas Schneeman

Has successfully completed 40 hours of

NHTSA certified training in

Electronic Speed Measuring Devices: Radar and Lidar

Kent State University Basic Police Academy

May 8, 2017

Commander - Robert J. Altier, BTC 0424

Instructor - David T. Ovens, BAS21233





Certificate of Training

Public Safety Training & Police Academy
Warren & Kent, Ohio

This certifies that

Richard Thomas Schneeman

has satisfactorily completed the prescribed 40 hour course of training in

Standardized Field Sobriety Testing

Hwarded at <u>Warren, Ohio</u> this <u>3d</u> day of <u>Fugust</u> HD <u>2017</u>

Instructor Dominic . P. Setrarca.

Catherine S. Kieley

Director



Kent State University
Ohio Basic Police Academy
BAS 16-078



OATH OF PROMISE

I, Richard T. Schneeman, IN THE PRESENCE OF God and the Struthers City Officials, do solemnly promise and swear to conform with and abide by the Constitution and by-laws of the Struthers Police Department, as a Full Time Police Officer.

I, also promise and swear that I will be fair and just in all my dealings with the people of whom I come in contact and also with the Struthers Police Officers. I will not use the powers invested in me in any way except it be for the best interest and welfare of the public. I will conduct myself as an officer and gentleman at all times giving the best that is in me, and will strive for better public relations.

Should I violate this, my solemn oath and obligation, I hereby bind myself under no less a penalty than that of being dismissed from the corporation. To all of this I promise and swear, so help me God, and keep me steadfast as a Full Time Police Officer in the Struthers Police Department.

Richard T. Schneeman

SWORN TO before me, and signed in my presence, this 7th day of March, 2018

Mayor Terry P. Stocker

WITNESS:

Sworn and subscribed to before me

This 7th day of March, 2018

NOTARY PUBLI

SHIRLEY F. SEPESY
Notary Public, State of Ohio
My Commission Expines 1/3/2019





Terry P. Stocker MAYOR

February 28, 2018

Mr. Richard T. Schneeman

Poland, Ohio 44514

Dear Richard,

I am pleased to inform you that effective Wednesday, February 28, 2018 you are hereby appointed to the position of Patrolman in the Struthers Police Department at the current annual probationary salary of \$37,319.91, pursuant to the Ohio Patrolmen's Benevolent Association's contract. The following appointment is contingent upon your completion and passing of the required physical examination.

Please contact Police Chief Tim Roddy for further information relevant to starting your new position.

Congratulations on your appointment and I know you will be a positive addition to our staff as we try to serve the best interest of the community.

Sincerely,

Terry P. Stocker Mayor

TPS/sfs C: file

Auditor

Chief Roddy

SSD

CS Files

Tim Roddy

From:

Judith I. Wilson < Judith. Wilson@ohioattorneygeneral.gov>

Sent:

Friday, March 02, 2018 2:43 PM

To:

Tim Roddy

Subject:

Training Determination for Richard Schneeman - 2/28/18 status change

We have reviewed the information reported to the Commission and find no update training is required.

This review also does not address the officer's annual firearms requalification training requirement.

If you have any questions, you can reach me at the phone number listed below.

Sincerely,

Arienne M. Fauber Certification Officer

Professional Standards Division

Quenn M. Liber

Phone: 740-845-2692

cc: Officer

AF/jw

Bureau of Workers' Compensation

Physician's Report of Work Ability

lighten vorker san				
	RICHARD T	SCHWEEMA		Clairs number
Done of injury OR 124118	Cata wildstampoinnegn	(CXAMINATION Electric	of this appointment/examina 2.4.18	tion . Thate of next amountment/examinar
MEDCO-16 subni	lasion (Salect one of the o	ctions below t		
E I have brev	r corpolese - WEIDGS ta Golsky komprener - MEIDGS LYSKy komprener - MEIDGS LYSKy komplener - MEIDGS	214 and all of the t	normation remains the same	Proceed to and complete section s. secking Yes of No 20 Pack comen.
Employment/Occi		Hon and breened by	OF ITE S	security the of the Shi pack securion.
2 Marke you region	vet the description of the in adigate who (selected soon			(Clark Clask selection) processor of emphysical Year 2 No Clark Light average of the Control o
Work status/injure	d worker's capabilines			THE HIND AREA THROUGH THE WAS
	型 IN THE DOX 11: 计划化学标 化金	intrinspersed voyentless the treat		Notaties Yes □ No □) Is in the district Yes □ No □ of this exam. □ Proceed to sention 6
Himplaymang?	Kes AF No. []		Stellag of manual too held on t	of this exam. The Proceed to sention is the pate of thinry Kormer position of talk of this exam. The Proceed to section a for this parked of restocles duty.
Please palimate Date: 2 12	Vine 1 be injured winker si	tould peakle to rep	in to the job held on the date	for this period of restricted duty. In injury for this perion of restricted duty en if the respuises to 38 is No.)
The injured works The injured works The injured works If the injured works	on perform applies with a formal transfer of the second of	omg with: [] Let no het prouble with: [], let [] Right lone to operate tool	ind □Right baha □ Right eft band □Right band □ p confrois or motor yenirles who	en if the regulate to 38 is No.) Into available and appropriate work will joth if I Leafant [] Right tool [] 60th cell the injured worker safely, asks as delined by 42y soulce lister.
Berel Squatkness 1996aun Cling	Reach above sh Reach above sh Typerkeyboard Work with cold a	unider Ubstances	F C 0 - 10 lbs. 124 - 40 lbs.	(c) # (c) (back Mounting, N/ 6x is (c) (b.c) 25 is 6 (b.c) 25 is
Hew many solal ho to air eight-hour wi	Work with tight au ours can the injured worker bladay how many total had Dispurential Charles a	workper we		[100+168]
Does the injuries we nest the in-space of Additionally in this	orkenhave any functional r	estrictions based on	iv an alfawed psychologice e	theak

BWC-8914 (Rev Ave 91, 2015) MEDCO-14

Proceed to section 4.

SCHNEEMAN,RICHARD
01393584 18055-00241
NON 29 M
08/02/88 02/24/18 2205



Ohio Bureau of Workers'

First Report of an Injury, Occupational Disease or Death

	First to only receive compensation and/or beautifs that are crowded for in Visions his priciple by organize receive compensation and beautifs under the facility of monomorphism (e.g., as of death resulting for monomorphism occurs, fairs that have not and will pretted a claim in another case for the liquid- ting by of occupantional diseases for which it is fairly this claim.	ipetional de Case, for so or occupational dispare	N invest of apointer state for Disk Larn filling this etable of doors resulting from its	Any pay BRAS of Merepro	adiriki lumg amp Kanungana problem	Comparisonal for forest by knowing apries of Alling fals person and which h
1000	Solution edges that may not in content of condemns from any for the sustainth and then I will needly is NC granted that by agent and in market the condemns to	adem grappersolantia r baselitz from any sourt	ves at a cotter state for this claim. If he this count, Sensit Security agreement	107.10th 18	rotermos kalli pa omany	iden to fellowy crimini PGC, 2513948
	Sign Sign Sign Sign Sign Sign Sign Sign	9 dian all-sode	Sex. D Mary D Farming Country of different Math, O Wheat they in this week op	E leades Discovery SA III Selsmond III TWO-6100	Winder of Govern Digital Color is	
ath info.	The Property of the Control of the C	or America, for this on groun		EWAR ETHER ER	i Eise (1766) Von Groen (1766)	Var is April p Ta nie
ijury/disease/dear	Copied States introduced their entropy consequences. Very distributed and control of experience or entroverse countries. If no class consequences are entroverse countries.					
and in	Date Country Accesses Time Country Train Date Country Accesses Time Country The Country Train Date Country T	и-сьон Информация оборода		A.G. Ellin	at valled Saje	
ed worker	Discripture of it. Premilbasing the sections of exempt to make the make the make the make the section of each of the make the decision of death of	t dia_tiv		Type of marrows and the Compile Sept	aga and the factor	Notice of Fermion
ille i	ine vin Spanio i fino nifolio di Pagnostiaji — tio C. Ji, più C. S. an ingile fini nigra (blo) agra S termina montregi terme San La La Sancara (blo se con	Oprior para di Warters To	поветномана, м. к. и. (4). Едур		nan Sagara a ayar.	State modelle season
200	Figurity spatial into carbons of Parametria, — the village research materials are shown as a second material of the second materials of the second mat	The print and printing as the state of the s	APP DESIGN OF DETERM WAS TO THE PROPERTY OF STREET, THE THE PROPERTY OF STREET, THE STREET, THE STREET STREET, AND THE STREET, STREET STREET, STREET, AND THE STREET, THE STREET OF STREET, AND THE STREET, THE STREET OF STREET, STREET, THE STREET OF STREET, THE STREE	And the object of the filter of the filter of the state o	Complete Space of the	Pit (20) Traphorosof College time design and Videntification of smaller The 100 over 1 minutes The 100 over 1 minutes The 100 over 1 minutes The 100 over 1 minutes
	realthraine (movide) missis Stagetrachesis		Felericise number	Pax humbar	10	Writing Carry
neatinro.	D Lot prakle	wind				
	Numme in obtain souse the integer of the re- responding to the case of the cas) 1	t the dijury carselly algred. To digit AW	o the (sakkina leop	and Titana	□ Non □ No
	motive constraints	(SMA)	Med. Ed Entelwyein in selfares	Wine		
(G)	elaginand combat Fax nomings Tolk altitudate to safed in an americancy round. Those III Track than twee town away from work nice provide the facility.		B Injured worker is on Fernand IT of Complexes Insociations.	OPPLSE!	Marriel number	
S.L.		5 dig 1. 10 10	employer by at this carn to	Consell-insuring e	melove a enty Tar employar cand dent for the good Color time	les tientis in aloxo;
- 106	1962/e . (produce and 386 1967 (Rev. 6/12/2014)	SCHNEEMAN 01393584	N,RICHARD 18055-00241		USHA ME	- njumber
ROI	-1 (Combines, C-1, C-2, C-3, C-8, C-50, O	NON 08/02/88	29 02/24/18 2205 ^N	This T	иттен СЗНА	301 геникетеры

Tio,	ured worker name		Total	Mornber				
	AND THE STATE OF T				Date of Injury			
	Subtility information (If 38 shows + "NO" or discouplined will 44 field Comprete the shart below and Turnish the hairative describes first as a condition (statement of the condition is preventing the injuries watter from returning	ipfion of the dis 5) being treated 3 to job duties b	idilosis(es), si	ellecation, if appl	(Updates Yes [] No []) icable, and International sease. Please indicate if			
	Namative description of the work related allowed condition	Вленицация п еровожино	(CD) (6.1	he danididan nrevent	ing full duty release to the on the mas of injury?			
48	0 3 - 1			Yes	⊒ No∏			
	P hot puretile			Yes	D No C			
	D hat printing			Yes [□ (No C)			
				Yes	1 Nel			
	Detail of the relevant and the second			Yes	J noEl			
48	Let all other relevant considers that impact treatment of the c	andrions listed a	bove (e.g., to-	morbialities or not y	e) allowed conditions)			
CIII	Dical findings: You can reference office notes in lieu of The injured worker is progressing. [] As expected. [] Belter Provine your dimeal and objective findings supporting your reason, for the injured whiteer's delay in recovery.	THE RESERVE AND ADDRESS OF THE PERSON NAMED IN	PRO SU	Transmission of the last of th	(Upoetes Yes □ No □). Sito return to work and			
	Imum medical improvement (MMI)				Updates Yes [] No [])			
6	With is a treatment placeau (static or welk-static) at which in tesscrible medical probability. In spike of continuing medical or disease reached Will based on the demilion above? Yes Lifty's give Will date: If no, please or treatment (arteon additional sheet if necessary). Note: An opingo worker may seed supportive treatment to maintain in may still be requested and proposed.	No □ rovide the propa	rocedures flas	the work-related i	mury(s) or occupational i			
	tional rehabilization							
	Vacational rehabilitation is an individualized and voluntary program for an eligible injured worker who seeds assistance in sately returning to work or in reteining employment. This program can be tallored around an injured worker's restrictions and may provide job seeking skills or necessary retraining. Is the injured worker a candidate for vocational rehabilitation services focusing on return to work? Yes 1. No 1.1 If no please explain why and provide your recommendations to help the injured worker return to employment.							
162	ling physician signature - mandatory							
10. 10.	centry the inflatmation on this form is correct to the best of an existement inflat presentation, conceautient of fact or, any other recepts payment to which that person is not entitled, is subject from a province of units of contracts.	y knowledge. I a raid of fraud to to releny crimin	m aware that a obtain payment al prosecution	ny cerson was kn as provided by B and may be punisi	owingly makes a false WC or who knowingly red, under appropriate			
	reating kystician's name (please port lepibly).	Address o	ity, state, nine-o	ngit ZIP code				
	reative envention sugmeture.							
	WC provider (Peach) number Bate 219 18	Talephone	nombet	Fax numa	ei			

MEDCO-14





Ohio Peace Officer Training Commission Office 800-346-7682 Fax 740-845-2675

P.O. Box 309 London, OH 43140 www.OhioAttorneyGeneral.gov

NOTICE OF PEACE OFFICER APPOINTMENT

- Within ten days of the appointment or status change, submit one copy of this form either by email, fax or mail.
- Type or print legibly and complete all blanks. Enter N/A if not applicable. 2.
- Submit pages 1 and 2 for a New Appointment. A new appointment occurs when an officer is first sworn into your agency, or has previously left the agency and returns.
- Submit only page 1 for a Status Change. A status change occurs when an officer continues to be appointed by your agency, but has a change from one status, as listed in Box 15, to a different status.

5. Enter any necessary information for a correction to Record, submitting all affected pages, and attach a letter explaining the requested change.							
OFFICER INFORMATION	1. Name (Last)	(First) Richard	, , ,				
3. Alias (Last)	Schileeman		Thor (Middle)	nas			
· · · · · · · · · · · · · · · · · · ·	(84)	ommy	(ividule)				
4. Birth date (mm/dd/yyyy)	5. Email Address			6. Phone Number	er		
08/02/1988			*				
7. Home Mailing Address (#/Street/PO B	Box)	(City)	(State)	(Zip Code)	(County Name)		
O Designation Application	WEST STORY OF THE	Poland	Ohio	44514	Mahoning		
Basic Training Academy (Only complete if this is the	(Academy Name)	(Academy Number)		(Dates of Tra	a unaer		
officer's first appointment or OSP)	ent State University Trumb	ull BAS16-07	8 9	-19-16 TO 6-20-	17		
	104						
AGENCY INFORMATION	9. Agency Name Struthers Police Departr	nent					
10. Agency Email Address		11. Agency Phone Nun	nber				
policechief@cityofstruthers.		(330) 755-9849					
12. Agency Mailing Address (#/Street/PO 6 Elm Street	Box)	(City)	(Zip Code)		(County Name)		
o Elm Street		Struthers	44471		Mahoning		
Y		13. New Appointment	Data 144	Otatus Obassa Data			
APPOINTMENT INFORMA	TION (Complete Date, Status <u>ar</u>	nd ORC)	Date 14	Status Change Date 02 28 / 201			
Y	Full-Time Part-Time	Auxiliary Reserve	Special Se	easonal			
16. Select New ORC							
City/Municipality Full-Time/Pa	rt-Time (737.02) City/Munic	cipality Auxiliary/Reserve/Spec	ial (737.051) L_City/N	funicipality Chief (7	37.02)		
☐ Village Full-Time/Part-Time/Sp	pecial (737.16) 🏻 🔲 Village Au	xiliary/Reserve (737.161)	☐ Villag	e Chief (737.15)			
Township Police Officer (505.4	49) Township	Constable (509.01)	Other	Chief - List ORC/C	harter		
Other - List ORC/Charter Deputy Sheriff (311.04) Sheriff (311)							
							
ATTESTATION OF REPORTING AUTHORITY lattest that the information provided on this form is true and correct and is based on my							
personal knowledge or inquiry.							
17. Signature of Reporting Authority	18. Name and Ti			19. Date	,		
NOTARY R. T. Roddy Chief of Police 02 / 28 / 2018							
Sworn to and subscribed before me this 28th day of February , 20_18 in the county of Mahoning , Ohio.							
My commission expires 9 · 25 · 2019 Affix Search Scionting							
Signature of Notary			*	in artist to	the State of C		
				1	A 100 Miles		

SF400adm Page 1 of 2 Revised 04/07/2011 This form may be emailed to: SF400@ohioattorneygeneral.gov





Ohio Peace Officer Training Academy Office 800-346-7682 Fax 740-845-2675

P.O. Box 309 London, Ohio 43140 www.OhioAttorneyGeneral.gov

RANGE PROFICIENCY RECORD LOW CAPACITY SUB CALIBER BACKUP

NAME: R	CHARD S	CANEER	yw.	AGENCY:	_SP)	
WEAPON M	IAKE: 66	× E	MODEL:	22	SERIAL#	
HITS IN THE	PREFERRE	D AREA (P	A) COUNT A	S A PLUS ONE	Ē (+1)	
HITS IN THE A ZERO (0)	E NON-PREF	ERRED ARE	EA (NPA), Bl	JT INSIDE OF	THE TARGE	ET OUTLINE ARE
ROUNDS NO	OT FIRED (N	F) ARE ZER	O (0)			
HITS OUTSI FIRED OVEI ARE MINUS	R THE TIME	TARGET OU LIMIT (OT) A	ITLINE (MIS : ARE A MINU:	S), OFF OF TH S 1 (-1), EXTR	E TARGET (A ROUNDS I	MISS), OR FIRED (ERF)
STAGE 1	PA:	NPA:	_ NF:	_ MISS:	_OT:	_ERF:
STAGE 2A	PA: <u>2</u>	NPA:	_ NF:	_ MISS:	_ OT:	_ERF:
STAGE 2B	PA:	NPA:	_ NF:	_MISS:	_ OT:	_ERF:
STAGE 3	PA:	NPA:	_NF:	_MISS:	_OT:	_ERF:
SUB TOTALS					_OT:	_ERF:
TOTAL:	PASS	NG IS 100%	OR 8 ROU	NDS)		
DATE TESTED: 7/15/2019 PASSED: FAILED:						
TESTED BY:	(NAME PRIN	MAMPA ITED)	ell	(SIGNAT	URE)	ight
				01/03/	2020	

Effective 7/1/2017

RANGE PROFICIENCY RECORD: SEMI-AUTO PISTOL

Name: \angle	CHARD	SCHNE	EVAN	Agency: _	SPD	*
Weapon ma	ke: 66	ck	Model: _	645	Serial #	:
Hits in the p	referred are	ea (PA) coui	nt as a plu	ıs one (+1).		
Hits in the n	on-preferre	d area (NP	A) and insi	ide of the silhou	ette outline	e are zero (0).
Rounds not	fired (NF) a	re zero (0).				
	T), or any e	xtrà rounds	fired (ER	S), off the targe F) are minus 1	(-1).	
Stage 1	PA:	_NPA:	_ NF:	MISS:	OT:	ERF:
Stage 2				hit in the head		
,	PA:	_NPA:	_ NF:	MISS:	_ OT:	ERF:
	PA: <u>4</u>	NPA:	_ NF:	MISS:	_ OT:	ERF:
Stage 3B	PA: 4	NPA:	_ NF:	MISS:	_ OT:	ERF:
Stage 4	PA:	NPA:	_ NF:	MISS:	_ OT:	ERF:
Stage 5	PA:	NPA:	_ NF:	MISS:	_ OT:	ERF:
Stage 6	PA:	NPA:	_ NF:	MISS:	_ OT:	ERF:
Subtotals:	25					_ ERF:
Total: 23) (PASSI	NG IS A MI	NIMUM O	F 20)		
Date tested:	===	20			_ Failed:	
Tested by: _	4. Ca	mpbell	REQ#:	04529	_ Exp: _	0/05/2020

OHIO PEACE OFFICER TRAINING ACADEMY

RANGE PROFICIENCY RECORD: SHOTGUN Struthers Police Dept. Name: RICHARD Weapon make: Mossberg Model: 590 Serial #: Hits in the preferred area (PA) count as a plus one (+1). Hits in the non-preferred area (NPA), but inside of the silhouette area are a zero (0). Rounds not fired (NF) are a zero (0) Hits outside of the target outline (MISS), off of the target (MISS), fired over the time limit (OT) and extra rounds fired (ERF) are a minus 1 (-1) PA: ____ NPA: ____ NF: ____ MISS: ____ OT: ___ ERF: ____ Stage 1 PA: ____ NPA: ____ NF: ____ MISS: ____ OT: ___ ERF: ____ Stage 2 PA: ____ NPA: ____ NF: ____ MISS: ____ OT: ___ ERF: Stage 3 Optional slug qualification stage PA: ____ NPA: ____ NF: ____ MISS: ____ OT: ____ ERF: ____ Stage 4 PASSING SCORE – 100% HITS Date tested: _____ Passed: ____ Failed: _____ Tested by: P. Campbell REQ#: 04529 Exp: 01/03/2020

OHIO PEACE OFFICER TRAINING ACADEMY

RANGE PROFICIENCY RECORD: PATROL RIFLE/CARBINE

Name: $\sqrt{k_T}$	CHARZD	Schneen		Agency:	Struthers	Police Dept.
Weapon m	ake: 🕰	MALTIE	Model: _	M15	_ Serial #:	
Hits in the preferred area (PA) count as a plus one (+1).						
Hits in the	non-prefe	rred area (NP	PA) and ins	ide of the silho	ouette outline	are zero (0).
Rounds no	t fired (NI	F) are zero (0)).			
				S), off the targ		red over the
Stage 1	PA:	<u> </u>	NF:	MISS:	OT:	_ERF:
Stage 2	3 hits i	n the head cir	cle or hip c	ircle		
	PA:	S NPA: _	NF:	MISS:	OT:	_ ERF:
Stage 3	2 hits i	n the preferred	d area, one	hit in the hea	d circle or hip	circle
	PA:	<u>4</u> npa:	NF:	MISS:	OT:	_ ERF:
Stage 4	PA:	<u>Y</u> NPA:	NF:	MISS:	OT:	_ ERF:
Stage 5	PA:	6 NPA:	NF:	MISS:	OT:	_ERF:
Stage 6				MISS:		
Stage 7	PA:	<u> </u>	NF:	MISS:	OT:	_ ERF:
Subtotals:	25			MISS:		
Total:(PASSING IS A MINIMUM OF 16)						
Date tested			Passed	_ V	Failed:	
Tested by:	P. Ca	mpbell	REQ#:	04529	Exp: 0	1/03/2020

OHIO PEACE OFFICER TRAINING ACADEMY

An Equal Opportunity Employer City of Struthers Civil Service Commission 6 Elm Street Struthers, Ohio 4447

Application for the position of Police OFFICE
Last name Schweener First name RICHARD Middle initial 7
Street address Social Security #
City Polau State OH Zip code 445/4
Home phone Work/cell phone() -
Date of birth 08 / 00 / 100 / 100 Place of birth SALEM OHTO This application must be filled out completely, signed and sworn to by the applicant and returned in person to the clerk of the Civil Service Commission. All required documents must be filled with the application. Any false statements made by the applicant in this application, or made by others at his/her request, or with his/her knowledge, or in any certificate which may accompany this application shall be regarded as good cause for exclusion from the examination, removal of his/her name from an eligible list, or for removal or discharge from office during probation or thereafter. Defective applications will be returned to the applicant and an opportunity given to make corrections. Such corrections must be made prior to the deadline for submitting applications. Applications are not considered accepted until acted upon by the Commission. If an applicant is found to be not qualified under the rules and regulations of the Commission or the requirements for the position, the application will be rejected and the applicant notified at once of the reasons for the rejection. Applicants must be citizens of the United States and , if employed, shall become a resident of the City of Struthers within six months of the date of employment.
Are you a citizen of the United States?_YES
Are you a resident of the State of Ohio? Yes Of the City of Struthers?
 Do you have any limitations which would prevent you from performing the duties of the position for which you are applying? Have you ever been convicted of a felony? Have you ever been employed in Ohio by a city, county, or state university? Will it jeopardize your position if we contact your present employer?
If you answered yes to any of the above four questions, please explain fully below indicating the number of the question(s) to which you are responding.
PART TIME DISPATCHEL AT STRUTHERS

Education

Gra	de school high school	college graduate school		
Circle the grades completed 12	34567 9 9 10 10 12	1234 1234		
High school attended (name and addres	s) Kerstand Oaks			
Year graduatedName or	n diploma			
Date of GED_Z∞> College attended and dates				
Year graduated Degree(s) h	eld			
Trade or vocational schools, special cou	rses, licenses held			
	nce and Occupation			
Fill in the blanks to indicate your residence	e and occupation for the p	past five years.		
Year Residence (city and state)	Occupation	Employer :		
201) POLAND OHIO	HUMBUR AGEN	T ANIMAL CHARTY		
2016, STENHAN OHTO	HUMANE AGENT	- ANSMAL CHARTSY		
		ALS		
	Military Credit			
In order to claim military credit, check be		discharge paper or DD214.		
Military credit Copy attached _				
Application will not be accepted without to Public or other authorized official for this	nis oath. You must person: purpose.	ally appear before a Notary		
I solemnly swear or affirm that the answer and true to the best of my knowledge and my physician or other person, who has exattend or examine me, colleges and university disclosing any knowledge or information employment and I hereby consent that the Civil Service Commission of the City	d belief. I hereby waive all xamined me or attended me ersities which I have attend which they thereby acquire tey may disclose such know of Struthers	provisions of law forbidding ne, or who may hereafter ded, or past employers, from ad relevant to my		
Signature of the Appli	cant V/ /			
Subscribed and duly sworn before m	ne according to law, by the	ne above named		
applicant, this /3th day of Quly	, 2097, at Church	Strutkers		
County of Mahmuy, and	State of Office			
Signature of office	l. Color	ALRIAL S		
Official Title (Official Seal of Notary)	tary twole *	SHERI L. NOBLE, NOT/ State of Ohio		
(=		My Commission Expires		

RELEASE FOR BACKGROUND INFORMATION CITY OF STRUTHERS CIVIL SERVICE COMMISSION 6 ELM STREET, STRUTHERS, OHIO 44471

	I, <u>PICHAUS</u> Commission an	T Schwessen	, hereby authorict an independe	orize the City of Struthers Civilent background investigation.	Service
æ	provides inform	nation pursuant to this a	authorization fro	and/or its agents and any pers m any and all liabilities, claims the above reference sources t	or lawsuits in
	The following i	is my true and complete ige:	e legal name, and	d all information is true and c	orrect to the best
	Full Name:	SCHNERMAN	P.	Tellagi	7
	(SCHNOWING.		CHACO (First)	(Middle)
	Maiden Name	or Other Names Used: _			at a second
	Present Street	Address (No P.O. Boxes):		
	POLAND		OH.	44514	6 MONTHS
	(City)		(State)	(Zip Code)	(How Long?)
	Former Street	Address (No P.O. Boxes)	:		
3	STRUTHE	<i>sls</i>	04	44471	1 YORR
	(City)		(State)	(Zip Code)	(How Long?)
	08/02/	1988			
	OS/OZ/ (Date of Birth)	ű.		(Social Security Number)	Telen Dissiliana)
				OHIO	
	(Driver's Licens	se Number)	188	(State of License)	
	Al _			07/12/2017	
	Signature			Date 73 / 7017	

NOTICE:

THIS FORM MUST BE COMPLETED AND RETURNED WITH THE APPLICATION FORM. FAILURE TO DO SO WILL ELIMINATE YOU FROM EMPLOYMENT CONSIDERATION.

PHYSICIAN'S CONSENT FORM

DATE: 14/17	
I HEREBY CERTIFY THAT	ESSES, DISEASES, OR PHYSICAL NT HIM/HER FROM PERFORMING A GUST 26, 2017
EXAMING PHYSICIAN	Michael Chichak, M.D. NPI# 1023305844 License 35.121773 Ohio

Civil Service Entry Level Fire Engineer/ Patrol Officer

PLEASE RETURN TO CIVIL SERVICE CLERK NO LATER THAN:

SPD Chief

From:

Sheryl Shaw <sheryl.shaw@ohioattorneygeneral.gov>

Sent:

Wednesday, July 26, 2017 2:47 PM

To:

StruthersPoliceDepartmment

Subject:

Peace Officer Basic Training Certificate of Completion for Richard Schneeman

As a result of your agency submitting an SF400 Notice of Appointment, a certificate of completion #170815 has been issued for Richard Schneeman, and mailed to the school commander for signature. The school commander will forward the certificate to the student once it has been signed.

To increase efficiency and reduce costs, our office is now sending correspondence through email instead of through the US Postal Service, whenever possible. As such, please keep your email up to date with our office so that you receive all OPOTC correspondence. If you have any questions, please contact our office at 740-845-2700.



Sheryl L. Shaw Administrative Professional 2 – OPOTC Office of Ohio Attorney General Mike DeWine

Office number: 740-845-2689 Fax number: 866-416-8023

Sheryl.Shaw@OhioAttorneyGeneral.gov



*

<u>\$</u>

*

38

2





Ohio Peace Officer Training Commission Office 800-346-7682 Fax 740-845-2675

P.O. Box 309 London, OH 43140 www.OhioAttorneyGeneral.gov

NOTICE OF PEACE OFFICER APPOINTMENT

- 1. Within ten days of the appointment or status change, submit one copy of this form either by email, fax or mail.
- 2. Type or print legibly and complete all blanks. Enter N/A if not applicable.
- 3. Submit pages 1 and 2 for a New Appointment. A new appointment occurs when an officer is first sworn into your agency, or has previously left the agency and returns.
- 4. Submit only page 1 for a Status Change. A status change occurs when an officer continues to be appointed by your agency, but has a change from one status, as listed in Box 15, to a different status.
- 5. Enter any necessary information for a Correction to Record, submitting all affected pages, and attach a letter explaining the requested change.

OFFICER INFORMATION	1. Name (Last)	(First)	(Middle)	2. Social Security Number
	Schneeman	Richard	Thomas	
3. Alias (Last)	(Firs		(Middle)	
	To	mmy		
4. Birth date (mm/dd/yyyy)	5. Email Address			6. Phone Number
08/02/1988				
7. Home Mailing Address (#/Street/PO B	ox)	(City)	(State) (Zip	Code) (County Name)
		Poland	Ohio 445	14 Mahoning
Basic Training Academy	(Academy Name)	(Academy Number)		(Dates of Training)
(Only complete if this is the	ent State University Trumbu	III BAS16-078	9_19_	16 TO 6-20-17
officer's first appointment or OSP)	ent Gtate Griversity Trumbe	III DAO 10-07 (3-13-	10 10 0-20-17
	19-2			
AGENCY INFORMATION	9. Agency Name			
	Struthers Police Departm			
10. Agency Email Address		11. Agency Phone Num	ber	
policechief@cityofstruthers.		(330) 755-9849		
12. Agency Mailing Address (#/Street/PO	Box)	(City)	(Zip Code)	(County Name)
6 Elm Street		Struthers	44471	Mahoning
APPOINTMENT INFORMA	TION (Complete Date, Status and	13. New Appointment 0 07 1/7 / 20	Date 14. S 17	tatus Change Date / /
15. Select New Status	ull-Time Part-Time	Auxiliary Reserve	Special Seaso	nal
16. Select New ORC				
City/Municipality Full-Time/Pa	rt-Time (737.02) 🗹 City/Munici	pality Auxiliary/Reserve/Speci	ial (737.051) City/Munic	cipality Chief (737.02)
_	, , , , , , , , , , , , , , , , , , , ,		` <u> </u>	· ' · · ·
Village Full-Time/Part-Time/S		iliary/Reserve (737.161)		hief (737.15)
Township Police Officer (505.4	49) L Township (Constable (509.01)	Other Chi	ef - List ORC/Charter
Other - List ORC/Charter	Deputy She	eriff (311.04)	Sheriff (31	11)
ATTESTATION OF DEDOI	OTING ALITHODITY	I attest that the information p	provided on this form is true a	and correct and is based on my
ATTESTATION OF REPOR		personal knowledge or inqui	ry.	
17. Signature of Reporting Authority	18. Name and Title	е		19. Date
Jos. Laury	R. T. Roddy	Chief of Police		07 / 17 / 2017
NOTARY				
Sworn to and subscribed before n	ne this 17th day of Jul	y , 20 17 in	the county of Mahoning	, Ohio.
16 1 1		1/1		
Aherley U	befell My com	mission expires 9/3/	2017 MARIAL STORY	Affix Seal Here
Signatur of Notary			8	SHIRLEY F. SEPESY
	127.1		* No	otary Public, State of Ohja
			M CONTRACTOR	y Commission Expires 2/0/3
SF400adm	This form may be emailed	I to: SF400@ohioattorneyg	eneral.gov	

Officer Name (Last)		(First)		(Middle)	Social Security Number
Schneeman		Richard		Thomas	179/72/9647
20. OATH OF OFFIC	E				
	of Ohio, and Laws and		political subdivis e the duties of th	ion to which I am appoils office.	merica, the Constitution and pinted and to the best of my
Signature ppon	country one tellunia and	Market and		vard H. Wildes of Appointing Authority (Typed or	Printed Legibly
EN	4) elde	.		ety Service Director	Timod Logary)
Signature of Appoin	ting Authority			Appointing Authority (Typed or F	Printed Legibly)
Please li	OHI ist all prior appointments	O PEACE OFFICE 5. Use additional copi			opointment history.
21. Appointed By (Agency	Name and County):		22.	From(mm/dd/yyyy): / /	To(mm/dd/yyyy): / /
23. Appointment Status (C	heck Appropriate Box) Part-Time	Auxiliary	Reserve	Special	Seasonal
24. Appointed By (Agency	Name and County):		25	From(mm/dd/yyyy):	To(mm/dd/yyyy):
z ii / ippointed by (rigorie)	rramo ana odanty).		20.1	/ /	/ /
26. Appointment Status (C	heck Appropriate Box) Part-Time	☐ Auxiliary	Reserve	☐ Special	Seasonal
27. Appointed By (Agency	Name and County):		1 20	From(mm/dd/yyyy):	Tolomoldelbuonik
27. Appointed by (Agency	Name and County).		20.1	/ /	To(mm/dd/yyyy): / /
29. Appointment Status (C	heck Appropriate Box) Part-Time	Auxiliary	Reserve	☐ Special	Seasonal
20 Appointed Du (Apponi	Name and Original		Loui	- / / / / /	-, ,,,,
30. Appointed By (Agency	Name and County):		31.1	From(mm/dd/yyyy): / /	To(mm/dd/yyyy): / /
32. Appointment Status (C	heck Appropriate Box) Part-Time	Auxiliary	Reserve	☐ Speciąl	Seasonal
22 Appointed Dy /Asses	Name and County		Γο.		T /
33. Appointed By (Agency	mame and County):		34.1	From(mm/dd/yyyy):	To(mm/dd/yyyy): /
			1	1 1	1 1
35. Appointment Status (C	heck Appropriate Box) Part-Time	Auxiliary	Reserve	Special	Seasonal
35. Appointment Status (C. Full-Time 36. Appointed By (Agency	Part-Time	☐ Auxiliary		Special Special From(mm/dd/yyyy):	Seasonal To(mm/dd/yyyy);

Reserve

☐ Special

Seasonal

Auxiliary

38. Appointment Status (Check Appropriate Box)
Full-Time Part-Time

Municipal Building 6 Elm Street Struthers, Ohio 44471

STRUTHERS **DEPARTMENT OF** PUBLIC SAFETY AND SERVICE

Ph: 330-755-2181 x112 Fax: 330-755-1550 E-mail: safety@cityofstruthers.com

Edward H. Wildes Safety Service Director

July 10, 2017

Richard Schneeman

Poland, Ohio 44514

Dear Richard,

The purpose of this letter is to inform you that you have been hired as a Part-Time Dispatcher in the Struthers Police Department, effective July 1, 2017

You have successfully accomplished the training and have become a very well rounded Dispatcher. The wage for a Part-Time Dispatcher is \$10.20 per hour. Please contact Chief Tim Roddy for your schedule.

Congratulations, I look forward to working with you for the betterment of the City of Struthers.

Sincerely,

Safety Service Director

EHW/sfs C:file Auditor Chief Roddy To: Chief Roddy

From: Ptl. Ben Esposito,

LEADS TAC

Date: June 16, 2017

Re: Schneeman status ref: LEADS/CCH

STRUTHERS POLICE DEPT.

GIVEN O: Ch. Rosos

DATE: 64 (17(1)

TIME: 2300

Chief- Dispatcher Schneeman successfully tested at the FQO (fully qualified operator) level this date. His CCH was run as per LEADS requirement. As I informed you, there are several significant felony entries on his CCH that may need to be disclosed to LEADS.

It appears that through Pennsylvania he had five (5) charges that were "not processed/(withdrawn)." This information can be verified through the WHITEHALL POLICE DEPARTMENT, (412.884.1100). As all five charges are listed as "withdrawn" (not prosecuted) I do not believe these will be an issue with maintaining his LEADS access certification.

However, he has two (2) carrying concealed weapons charges (M1) and one (1) resisting arrest (M2) charges through Ohio (Kent Police Department, ORI OH0670330). All three charges appear to stem from the same incident date of November 14, 2011. Due to the nature of these charges he has an "Approach With Caution" BCI qualifier on his entry.

So as to satisfy due diligence reporting with LEADS, it is my professional opinion that we get an opinion from LEADS regarding this matter.

Respectfully,

Ptl. Ben Esposito, #201

Cc: File

AUTHORIZATION TO RELEASE INFORMATION

TO:	Any Doctor, physic	ian, psychologist, dentist, h	ospital, nursing hom	e, medical association	
	U.S. Armed Forces, government agency	Maritime Service, Veterar	Association, U.S. se	elective service system	or any
		, registrar, principal, guidar business school, trade scho			chool,
	Any local, state or for retail merchants asso	ederal law enforcement age ociation:	ency, any past emplo	yer, present employer, c	redit bureau,
I,	RICHAR)	Schweeman		, of	:
(Addre	ess)_		POLAND OH 4	145/√, have applied for	r employment
any acarecords docum official to furn respons custodi or othe entity, all resp associa	ademic record) and and and and and credit records. ent. This release is of use of the Struthers ish this information assibilities relative to mean of such records are repository of medic including its officers, consibility or liability tes because of comply with it. I am willing	y, credit, psychological, crimy other records relating to I hereby authorize you to rexecuted with full knowled Police Department. Consens described above to third pay employment with the Strand employer, educational in all records, credit bureau, contemployees, or related personal for-damages of whatever liance with this authorization that a photstat of this authorization.	achievement, attend release this informating and understanding and is hereby granted aparties in the course ruthers Police Depart estitution, physician, consumer reporting agreement, both individuation, which may result and request to release	ance, personal history, on upon request to the leg that the information is for the Struthers Police of fulfilling its official tment. I hereby release psychologist, psychiatrigency, or military or govally and collectively, froult to me, my heirs, famease information, or any	disciplinary bearer of this s for the Department you as ist, hospital, vernmental om any and itly, or vattempt to
RICHA			11		
	Full Name (printed o	or typed)	700	Full name (Signature)	
08/0	2/1988				
	te of Birth	Social Sec	curity Number	Phone number	
					2

Witness

EQUAL EMPLOYMENT OPPORTUNITY INFORMATION SHEET

PLEASE SUBMIT THIS SHEET WITH YOUR APPLICATION

DIRECTIONS: The City of Struthers request that you supply the information below in order to assist our efforts in regard to equal employment opportunity. This information is strictly voluntary and will no way affect the processing of your application. This information sheet will be processed separately and will be used for statistical purpose only (**EXCLUDING THE TEST ACCOMMODATION INFORMATION**). Thank you for you cooperation.

SOCIAL SECUR	ITY I	NUN	MBER:
SEX: MALE FEMALE	[*]]	DATE OF BIRTH [08] [02] [88] Month Day Year
RACE: Whi	ite [×J	Person having origins in any of the original people of Europe, North Africa, or th Middle East
Blac	k []	Persons having origins in any of the Black racial groups
Hispan	ic []	Persons of Mexican, Puerto Rican, Cuban, Central or South America, or other Spanish culture or origin, regardless of race.
American India Alaskan native	n []	Persons having origins in any of the original peoples of North America, and who maintain cultural identification through tribal affiliation or community recognition.
Asian/Pacific	[]	Persons having origins in any of the original peoples of the Far East, Southeast Asia, Indian Subcontinent, or Pacific Islanders.
Islander	[]	
DISABLED:		es [o [>	

IMPORTANT NOTE: If you have a disability which will require special accommodation in testing, please check the "YES" box below, and use the back of this sheet to describe the type of accommodation required, such as closed circuit TV, Optacons, readers, large type, Braille, a sign language interpreter, or other, if known.

YES [] I HAVE A DISABILITY WHICH REQUIRES ACCOMMODATION IN TESTING

Are you or any member of ir family now (or have you or any men ir of your family associated with any subversive organization?
If yes, please explain:
High School (attach transcripts)
Name KEYSTONE OAKS HIGH SCHOOL
Address 1000 KELTON AVE PITTSBURGH PA 15-216
Date Graduated
or
G.E.D. Certificate
Date Received MARCH 18 Zoo7
College (attach transcripts)
Name
Address
Date Graduated Hours completed
Major G.P.A
Are you presently enrolled in any school or college for academic classes? YesNo
If yes, list course, name and address of schools. KENT STATE TRUMBULL
POLICE ACADEMY
Post Graduate School
Name
Address
Date Graduated Hours completed
Major G.P.A
If you have not yet received your degree, please list the course you have taken or are currently
taking

Have you had any disciplinary action (in house or formal) Yes No
If yes explain
Date of discharge or release OCT 2007 Type Gaugeal
Are you now a member of any military reserve organization? Yes No
If yes, termination date of reserve obligation
If yes, name the organization and your status including obligated time, drill status and compulsory active duty status.
Did you serve your complete term of service? Yes No If no, please explain
INSURED MY LEFT SHOULDER AND DIDN'T SHIP TO AIT
Were you ever rejected for military service? Yes NoIf yes, explain
FINANCIAL
Have you ever claimed bankruptcy, had your wages garnished, or had a civil judgement against you? Yes No If yes, please explain
Have you ever had an account referred to a collection agency? Yes No
If yes, please explain
Have you ever been delinquent on income or other tax payments? Yes No If yes, please explain (include when, where, why) I was Nawake I owe)
A TAX PAYMENT TO MASSACHUSETTS.
Have you ever had any personal property repossessed? Yes No If yes, please explain
I WAS 18 AND HAD A TRUCK REPOSSESSED, I

Employment History

Are you willing for us to ask you present employer about your work?							
Have you ever been discharged or forced to resign (ask to leave) from any job? Yes No							
If yes, please explain.	7	MADE	A	MISTAKE	RUZLD two	A	TRAFLER
THAT COST THE COMPANY MONEY AND MAN HOURS TO FEX							

List below your COMPLETE work history, starting with your present position and working backwards through your experience. List any periods of unemployment. Include all part-time employment. If more space is needed, add to supplemental page.

Present Job Title:	Present Employer	Dates Employed			
HUMANE AGENT	ANIMAL CHARITY OF OHIO	From: MAY 2016 TO: PRESENT			
Supervisor/Title	Address	Telephone number			
LISA HILL EXECUTIVE DIRECTOR	HIUO MARKET STILEET BOARMAN DHIO 44512				
Salary:	Number of Hours per week:				
Start: \$12.00 Per 140017 Final: \$12.50 Per Hour	40 HOURS PER WEEK				
Description of Job Duties:	INVESTIGATE ANAMAL CRUGU	TY AND ENPORCE			
THE 959 CODES	OF THE OHSO REVESEIN CO	CIDE. I ALSO			
EDUCATE THE PUBLI	C ON ANYMAL CRUELIT AND	NEGLECT.			
Reason for leaving					
Prevous Job Title:	Previous Employer	Duces Employed			
PARTS TECH	ARS RECYCLENG SYSTEMS	From: 2013 To: 2016			
Supervisor/Title	Address	Telephone number			
DANE QUESENBOIZAY	4000 McCARTNEY ED LOWELLUTCLE OHJO 44436	330 536 8210			
Salary:	Number of Hours per week				
Start: \$15.00 Per 140 Final: \$17.17 Per 412	40+ HOURS PER WEEK				
Description of Job Duties: I RAN THE PARTS DEPARTMENT, SHIPPED					
PARIS WELD WEDE,	KERT TRACK OF ALL THEOR	MING PARTS AND			
PENTOL UNITS.					
Reason for leaving	I LEFT TO BECOME A PULL	IDAG HUMANG ALBUT			

		Dates Employed
INEMPLOYED		From: APR 13 To: Jun 13
Supervisor/l'itle	Address	Telephone number
Salary:	Number of Hours per week:	
	Number of Hours per week.	
Start: \$ Per Final: \$ Per		
Description of Job Duties	:	
	2)	
Reason for leaving		
Job Title:	Employer	Dates Employed
	LEONALD TRUCK AND	
welder	TRAILUL	From: APRIL ZUZ TO: APRIL ZO13
Supervisor/Title	12500 LEUNARD PARKWAY	Telephone number
LEONARD /OWNER	NORTH SACKSON OHTO 44457	330 638 4114
Salary:	Number of Hours per week:	
Start: \$10.00 Per itan	40 + HORS PER WEEK	
Final: \$12.00 Per Houl		
Description of Job Duties:	I WAS A LINE WELL	COUR ON THE
		COUR ON THU
	Linuë.	
torse Trascon	Live.	
torse Trascer teason for leaving Job Title:	I WAS ASKED TO RESTEN	Partes Hinninger
cason for leaving Job Title:	LINE. I WAS ASKED TO RESTEN Employer POLYCYCLE INDUSTRIAL SERVICES	From: OCT ZOI! To: APPEN ZOI
torse Trascer teason for leaving Job Title:	I WAS ASKED TO RESTEN Employer POLYCYCLE INDUSTRIAL SERVICES Address 5501 CAMPBEUS RUM ROAD	From: OCT ZOI! To: APPEN ZOI:
Liorse Titascen Leason for leaving Job Title: UECIDEIZ Supervisor Title ON HEAGERTY/ SITOP MAUAGEA	I WAS ASKED TO RESTEN Employer POLYCYCLE INDUSTRIAL SERVICES Address	From: OCT ZOI! To: APPEN ZOI:
Leason for leaving Job Titles VECIDER Supervisor Title ON HEAGERTY/	LINE. I WAS ASKED TO RESTEN Employer POLYCYCLE INDUSTRIAL SERVICES Address 5501 CAMPBEUS RUM ROAD PITTS BURGH PA 15205 Nulliber of Hours per week:	From: OCT ZOI! To: APPEN ZOI:
Liorse Titascen Leason for leaving Job Title: UECIDEIZ Supervisor Title ON HEAGERTY/ SITOP MAUAGEA	LINE. I WAS ASKED TO RESTEN Employer POLYCYCLE INDUSTRIAL SERVICES Address SSOI CAMPBELLS RUM ROAD PITTS BURGH PA 15 205	From: OCT ZOI! To: APPEN ZOI:
Liorse Trascer Leason for leaving Job Titles UECIDER Supervisor Title ON HEAGERTY/ SITOP MANAGER Salary: tart: \$11.00 Per Itour	LINE. I WAS ASKED TO RESTEN Employer POLYCYCLE INDUSTRIAL SERVICES Address STOI CAMPBELLS RUM ROAD PITTS BURGH PA 15 205 Number of Hours per week: 40 † HOURS PER WEEK	From: OCT Zoll To: APRIL Zoli Telephnae minutes 412 747 1101
Cason for leaving Job Title: VECIDER Supervisor Title ON HEAGERY/ SINOP MANAGEN Salary: tart: \$11.00 Per Itouk inal: \$11.50 Per Itouk escription of Job Duties:	I WAS ASKED TO RESTEN Employer POLYCYCLE INDUSTRIAL SERVICES Address STOI CAMPBEUS RUM ROAD PITTS BORGH PA 15 ZOST Number of Hours per week 40 † HOURS REAL WEEK.	From: OCT Zoll To: APRIL Zoli Telephnae minutes 412 747 1101
Cason for leaving Job Title: VECIDER Supervisor Title ON HEAGERY/ SINOP MANAGEN Salary: tart: \$11.00 Per Itouk inal: \$11.50 Per Itouk escription of Job Duties:	LINE. J. WAS ASKED TO RESTEN Employer POLYCYCLE FNANSTRIAL SERVICES Address STOI CAMPBELLS RUM ROAD PITTS BULLOH PA 15 205 Number of Hours per week 40 † HOURS PER WEEK	From: OCT Zoll To: APRIL Zoli Telephnae minutes 412 747 1101
Cason for leaving Job Title: VECIDER Supervisor Title ON HEAGERY/ SINOP MANAGEN Salary: tart: \$11.00 Per Itouk inal: \$11.50 Per Itouk escription of Job Duties:	I WAS ASKED TO RESTEN Employer POLYCYCLE INDUSTRIAL SERVICES Address STOI CAMPBEUS RUM ROAD PITTS BORGH PA 15 ZOST Number of Hours per week 40 † HOURS REAL WEEK.	From: OCT Zoll To: APRIL Zoli Telephnae minutes 412 747 1101

Job Title:	Rimplayer	Dates Employed
INVESTI GATOR	SERVICES	From: NOU Zoo6 To: MAYZON
Supervisor/Title	Address	Telephone number
RICHARD L. ScHWEEMAN	785 HORNING ROAD PITTS BURGH PA 15236	NA
Salary:	Number of Hours per weeks	THE PARK WATER SA
Start: \$13.00 Per Houl Final: \$15.00 Per Houl	PART TIME	
	I HELPED MY FATHER	
PRIVATE INVESTIGATE	X BUSINESS BETTER HE PL	PERFER FROM
A POLICE DEPARTME	çлГ.	
Reason for leaving		
Job Title:	Employer	Dates Employed
		From: To:
Supervisor/Title	Address	Telephone number
Salary:	Number of Hours per week:	the production of the second
Start: \$ Per Final: \$ Per		
Description of Job Duties:		х
-		
Reason for leaving		
Job Ditle:	Employer	Dates Employed
		From: To:
Supervisor/Title	Address	Telaphone number
		*
Salary:	Number of Hours per week:	
Start: \$ Per		
Final: \$ Per		
Description of Job Duties:		

POSITION FOR WHICH YOU HAVE APPLIED FOR: POLICE OFFICER FULL NAME: RICHARD (INCLUDE NICKNAME OR NAME YOU ARE KNOWN BY) PRESENT ADDRESS: STREET List all former addresses and dates that you resided at each, start with the first address and work down to present (if more space is needed, attach a separate sheet). SY9 GTH STREET STRUTHERS OH OCT ZOIS - DEC ZOIG 96 FATOMA DERVIS CAMPBELL OH AUG ZOLY - CXT ZOLS 655 COITSUILLE ROAD CAMPBELL OH MAR 2013 - AUG 2019 658 PARK AVENUE EAST PALESTANE OH MAY ZOII - MAR ZOI3 785 HORNING ROAD PITTS BURGH PA FEB ZOOG - MAY ZOU 955 WESTCHESTER ROAD PITTSBURGH PA NOV ZOOG - FEB ZOOG Male Female ____ _ Business/Cellular Phone _____ Home Phone Number Date and Place of Birth 08/02/1988 SALEM OHFO Social Security Number ___ Are you a U.S. Citizen YES Height 6'3" Weight 220 Eyes BLUG Hair BROWN Single _____ Married _____ Widowed _____ Separated _____ Divorced _____ If separated or divorced, list court and dates _ If you have been married before, please give complete name and address of former spouse.

Maiden Name ____

Family History

List names, ages, phone numbers, occupations, where employed and residence of father, mother, brother(s), sister(s), spouse, children, and spouse's mother and father. List relationship.

1. 2	ICHARD L. SCHNEEMAN, DECEASED
	200-5
27	TOMA L. RHODES, 53, 774 261 2422, HAZE STYCHT,
	CANNELTON RD DARLINGTON PA 16115, MOTHER
3. <u>Z</u>	ZICHELLE SCHNEEMAN, 27, PHONE NUMBER UNKNOWN,
UNG	EMPLOYUID, ANDRESS UNKNOWN, SISTER
	DEVON BUSHEY, 18, 603 425 3415, STUNENT,
	MOCKINGBILD HELL ROAD WINDHAY NH 03087
20	
6.	
7.	
8.	
	N. Control of the con
0.	
	*
•	ore space is needed, please continue on supplemental sheet attached on back
s any	member of your family been arrested for or convicted of a felony?

DRAFT STATUS

Date Classified
Selective Service Number
If deferred for any reason, explain
MILITARY STATUS
Branch of Service ARMY NATIONAL GUARD Date of Entry SEP ZOOS
Place of Entry Boston Mass Service Number
Date of basic training and where JUNE ZOOG - BUG ZOOG FT. BENNEL
GEORGRA
Permanent Duty Stations and how long:
1
2.
3.
4.
Primary Duty Stations and how long (Explain)
Highest Rank or rate Date promoted
Services Schools attended
Medals or awards received
Medals or awards received

	A STATE OF THE PARTY OF THE PAR			
MOTO	OF THE RESERVE	60° 20 '0 10 2 70 2"	7 39 No 12 Y	
	3 1 1 1 1 1 1 1 1		2 T 2 W 15 L	W 1 1 1 1 1

Operator's License State OHFO
Have you ever held an operator's license in another state? YES If yes, give dates and state (s) PENNSYLVINIA
2006 - 2012, MASSACHUSETTS 2006 - 2006
Have you been refused an operator's license in another state? Yes No If yes, please explain
Do you currently have liability insurance on each of your vehicles? Yes If no, please explain
Are each of your vehicles properly registered in the jurisdiction in which you reside? Yes No If no, please explain
Has your operator's license ever been suspended or revoked in any state? Yes No If yes, please explain MY LICENSE WAS SUSPENDED BY MASSACHUSETTS FOR NOT PAYING
A TAX I WAS UNAWARD OF.
Have you ever been involved in an automobile accident in which you were the driver? Yes No
If yes, please explain below

Date	Location	Report Taken	Police Agency
		Yes No	

TRAFFIC

List all traffic citations (including parking tickets) you have received:

Date	Charge	Location	Court Findings
	3		!
			*
			l l
	5		
	×		() ()
			1

Stops and Detentions.

List situations in which you were stopped or detained by the police/law enforcement officer and did not receive a ciation, i.e. speeding, warning, field sobriety test, etec.

Approx. Date	Reason	Location	Police Agency,
			- 4
			4
			7.1
			Y
			.1

POLICE RECORD

List any criminal charges either as a juvenile or adult:

130/201	2921.33(A)	KENT	6LELTY
0/30/2011	2923.12	Kent	GUILTY
		1	

List situations in which you were stopped or detained by the police and not charged, i.e., witness to a crime, suspect in							
situation, etc.							
*							
Have you ever committed an illegal act (s) (even as a juvenile)? Yes No If yes, please explain (in	nclude						
trespassing, vandalism, minor thefts, etc.) TRESPASSING							
Is there any court action pending (criminal, traffic, or civil) against you at this time? <u>NO</u> If yes, please explain:							
THE RESERVE OF THE PROPERTY OF THE PARTY OF							
Are you now or have you in the past possessed, used, or sold any illegal drugs? Yes No If yes, please explain each situation in detail (what drug (s), when, what age, level of use)							
MARJUANA, HIGH SCHOOL, 14-16, APPROXIMATELY 10 TEMES							

Applications are often question and answer forms which fail to reveal a persons personality, skills, or additional information which would assist with an hiring process. On the lines below, p. to write down any additional information that would assist us with our consideration for you as a potential member of the Struthers Police Department Reserve Program. Please include why the department would benefit from your membership to our program and your expectations and or goals you have in law enforcement. Please use attached supplemental sheet if additional space is needed

I BELIEVE THE STRUTHERS POLICE DEPARTMENT WOULD
BENEFIT FROM MY MEMBERSHIP BECAUSE I HAVE A GREAT
WORK ETHIC. I'M NOT LONGE FOR MY NEXT JOB, I'M LOOKING
FOR A DEPARTMENT I CAN START OUT AT THE BOTTOM AND
WORK MY WAY UP THROUGH THE RANKS. I'M NOT AFRAID OF
HARD WORK OR LONG HOURS, IN PACT I LOOK FARMAND TO
THOSE LONG HOURS SOLVENG THE PEOPLE OF STRUTHERS.
Please listed three reference that are not foreign more and that a 1 1 1 1 1 1 1 1 1 1 1 1 1 1 1 1 1 1
Please listed three reference, that are not family members, and that you have known for at least three years. Please include name, address, phone number, occupation (if applicable) Reference #1
Name: JIM 2ITTER
Address: 479 CREED STREET STRUTHERS OHTO 44471
Phone Number 330 579 7086 Cellular Occupation POLICE OFFICER
Reference #2
Name: DANNY JONES
Address: 236 EAST MINLOTHIAN BOULEVARY YOUNGSTOWN OHTO 44507
Phone Number 23 4 855 7655 Cellular Occupation Machines T
Reference #3
Name:
Address: 2290 EAST OREGON CHURCH ROAD TERRE HAUTE FUNDAMA 47802
Phone Number 330 240 Zo69 Cellular Occupation OPERATIONS LEADER

SUPPLEMENTAL INFORMATION PAGE

MY FATHER AND GRANDGATHER WETZE BOTH POLICE OFFICELS
SO I EXPECT TO HAVE TO LOCK HARD MANY MAY, I BLSO
Know THOSE DAYS WILL BE FULL OF JOY AND
SADNESS, I WOULD LIKE TO HELP THE PEOPLE OF
STIENTHERS BY ENANCETING LAWS AND ALSO FITTERSETTING WITH
THE RESIDENCE OF THE CITY I HAVE MANY GOALS SET
FOR MYSELF IN LAW ENFORMENT SICH AS BECOMENTA
FULL TIME POLICE OFFICER, I ALSO EXPECT THOSE GOALS
TO EVOLUE AS MY PERLEPTION OF LAW ENPORCEMENT
CHANGES, RIGHT NOW ALONG WITH BECOMEN A FOLL THE
POLICIE OFFICER I WOULD BLSO LIKE TO WORK NARGOTICS
STUCE THATS SUCH A HUGE PROBLEM PU OUR BRED. ALSO
I would LIKE TO WORK IN HUMAN TRAPPICKING SINCE
THAT TOO IS A HUGE AND MOSTLY OVER LOOKED PROBLETS
IN OUR STATE THANK YOU FOR YOUR CONSTINERATION
FOR THE STRUTHERS POLICE DEPORTMENT PESERVE PROGRAM.
I HORE TO BE A LONG STANDERS DESET TO THE
POLICE DEPARTMENT AND THE RESIDENCE OF STRUTHERS.

I, THE UNDERSIGNED, DECLARING THAT THE INFORMATION PROVIDED IN THIS APPLICATION PACKET IS TRUE AND ACCURATE TO THE BEST OF MY KNOWLEDGE. I UNDERSTAND THAT PROVIDING FALSE OR MISLEADING INFORMATION IN THIS APPLICATION IS SUBJECT TO REMOVAL FROM CONSIDERATION FROM ANY POSITION IN THE STRUTHERS POLICE DEPARTMENT AND GROUNDS FOR TERMINATION SHOULD THE APPLICANT BE HIRED.

2111672222	·
NAME PRINTED	NAME SIGNATURE
DATE	WITNESS SIGNATUE





Ohio Peace Officer Training Commission Office 800-346-7682 Fax 740-845-2675

P.O. Box 309 London, OH 43140 www.OhioAttorneyGeneral.gov

INDIVIDUAL RIFLE/CARBINE QUALIFICATION RECORD

NAME: (SCHAM) T SHVEGIN	RNDS	MISS (-1)	MISS (0)	нітѕ	INITIAL	DEDUCT	RAW	SCORE
AGENCY: STRIFFILE PD	20	0	1	19	19	1	19	19

STAGE	RANGE	RNDS	TIME	PROCEDURE
1	15 Ft	3	4.0 sec	On signal, engage the target preferred area three rounds.
2	20 Ft	3	5.0 sec	On signal, engage the target head oval three rounds.
3	30 Ft	3	6.0 sec	On signal, engage the target preferred area two rounds, and one round to the target head oval.
4	50 Ft	2	5.0 sec	Non-dominant index: on signal engage the target preferred area two rounds.
5	75 Ft	1	1.5 sec	On signal, engage the target preferred area one round.
6	75 Ft	5	12 sec	Prep rifle/carbine, one round in the chamber and one round in the magazine, and one reserve magazine loaded to capacity. On signal, engage the target preferred area two rounds, assume a kneeling shooting position, reload, and engage the target preferred area three rounds.
7	150 Ft	3	10 sec	On signal, assume prone position engage the target preferred area three rounds.

RIFLE/CARBINE MANUFAC	TURER: ARM	COURSE OF FIRE: OPOTA E:Fk			
MODEL:	5.56/223	SERIAL NUMBER:	SCORE:	P. Campbell	

INSTRUCTOR: P. Campbell	OPOTC INSTRUCTOR NUMBER: 04529	DATE: 08/27/2018
INSTRUCTOR SIGNATURE:	AGENCY: Sputhus Pos	Tice Dept.

1010 | Durequ or avorkers

First Report of an Injury,

		Comp	ensation		ra Ka	y later in		. 0	ccupat	ional L	isease or Deat
1	Waive and release the injury or occup Agree that I have n injury or occupatio Confirm that I have	ive compension of the compensi	ation and/or benefits the acceive compensation asse, or death resulting the ort file a claim in aurosta for which I am filing the compensation and/or diately upon receiving diately upon receiving	and benefits un from an injury of ar state for the in is claim; benefits under	der the workers' co or occupational dise, injury or occupation the workers' compa	ompensation l ease, for whic nal disease or ensation law	inws of another s h I am filing this death resulting f s of another state	inte for claim; rom an	Any BW/ misr state or sl	or self-insu epresenting of mentsoracce	D obtains compensation from uring employers by knowing or concealing facts, making fall epting compensation to which it led, is subject to felony crimin
	Home mailing	ANEER	HAN RO	CHARD State	T, [9-digit ZIP o		Sex Male Fen	nale	Merital stati. Single Married Divorced Separate	Number of Department	of dependents
fo,	City. EAST Wage rate \$ 4 Have you bee of Workers' C	en offered		Hour D	Other	ek for this clair	What days of t	the week do yo	U usually wor	k?	Regular work hours at From ZP To/ OP ion or job title
disease/death info	Employer nan Mailing addre	me C47 ess (numbe ELM	Y OF	STRUIT	THE PROPERTY OF	county)	14471	MAH	on ING		
niary/disea	Was the place (If no, give acc Date of injury,	cident loca /disease	nt or exposure on e tion, street address Time of injury	s, city, state	remises?		STEEL	yee	5ALT	SPRV6	S Youlston O
hjured worker and injury/	Date hired () 2/28 Description of injured the en	accident nployee, o	Describe the sequence caused the disease	OHT o	nired		Date emplo	ver notified	Type of injur	State where	e supervised part(s) of body affected wer left back)
Injured w		-				5.4			BACK	PAIN	
	Benefit application under Ohio's worker or medical benefits a Family Services and that is oscually or hicare organization an employers of action injuries.	n release on s' compensa as allowable, the Obro Reinisterioally relead any authority their authority signature	Information — Lam appl on laws for my claim, and and authorize direct paying abilitation Services Comment and to my physical or ment ted representatives. My porized representatives. My porized representatives.	word for a claim up waive and refee ant to my medical ission to refease at injuries relevar revious or future d/or my authorize	ider the Ohio Bureau o ase my right to file for I providers. I pegnit an medical, psychologica at to Issues necessary BWC claims may effor d representative for a	of Workers' Gon and receive co and authorize an al, psychiatric, for the adminis ct decisions me any and all such	npensation Act for impensation end be by provider who atte charmaceutical, vo stration of my claim ade in this claim. Pr i previous or future E-mail addre	vork-related injuries nefits under the law note, treats or examin lational and social in to BWC, the industri oper administration claims. The released	that I did not inflice s of any other statuses mp, the Ohiq S formation. I under tal Commission of of the present clair claims information	Li affirm that I ele s for this claim, I i tate Board of Pha stand this may in Ohio, the employe m may require BW n may include an	ct to receive compensation and benefits equest payment for compensation and/macy, the Ohio Department of Job and clude personally identifying information in this claim, the employer's managed VC to share claims information with the record maintained in my claim files.
	Health-care pro	מית מדרף	un doz	eph,	PA-C		elephone num) ity	ber	Fax number	State	Initial treatment date 9-digit ZIP code
reatment info.	Diagnosis(es):	BA	Lunus	J 9X	Xf)	S	39·C)12A			
Treat	Will the incider miss eight or m · E code	nt cause tr nore days	ne injured worker to of work?	Yes	€ио	ls	the injury cau	usally related to	the industrial	incident?	6, Yes Thio
	Health-care pro	vider sign	ature .	1		***************************************					

Employer policy number Employer is self-insuring

Injured worker is owner/partner/member of firm Telephone number Fax number E-mail address Federal ID number Manual number Was employee treated in an emergency room? Yes 🔲 No Was employee hospitalized dvernight as an inpatient? ☐ Yes ☐ 6 If treatment was given away from work site, provide the facility name, street address, city, state and ZIP code Certification - The employer certifies that the facts in this application are correct and valid. For self-insuring employers only Rejection - The employer rejects the validity of this claim for the reason(s) listed below: Clarification - The employer clarifies and allows the claim for the condition(s) below:

Medical only Lost time Employer signature and Date OSHA case number BWC-1101 (Rev. June 12, 2014) FROI-1 (Combines C-1, C-2, C-3, C-6, C-50, OD-1, OD-1-22) This form meets OSHA 301 requirements

Ohio Bureau of Workers' Compensation

Physician's Report of Work Ab

comple comple cously co pation ed the d	f last appointment/examination Select one of the options below, sted a MEDCO-14. <i>Proceed to s</i> impleted a MEDCO-14, and all impleted a MEDCO-14, and I ar in (Complete this section and pro-	ection of the	i 2, info	ormati ng upo	ppointment on remains ates appro	the cam	6 P			of next appoint		
comple ously co- pation ed the d dicate w	eted a MEDCO-14. Proceed to s mpleted a MEDCO-14, and all mpleted a MEDCO-14, and I ar (Complete this section and proc	ection of the n prov	info vidir	ig upo	on remains ates appro	the sam	9. P	rocee	d to	and complete :	seetie	
comple ously co- pation ed the d dicate w	eted a MEDCO-14. Proceed to s mpleted a MEDCO-14, and all mpleted a MEDCO-14, and I ar (Complete this section and proc	ection of the n prov	info vidir	ig upo	on remains lates appro	the sam	ė. <i>P</i>	rocee	d to	and complete s	eetic	
pation ed the d dicate w	(Complete this section and proc	n pro	viali	ig upo	ates appro	riately r		TOPES	4 10	and acuilbings a	eene	
pation ed the d dicate w	(Complete this section and proc	ieed tr				of the Artist Landson	nec	king	Yes	or No on each	sect	ion.
ujuato vi	locarinting of the injured weeks a				1)					(Updates Y	es	l No
	lescription of the injured worker's who (select all sources) provided	s job h the jo	eld b de	on the escript	date of Inju	ry (forme d worker	r po	sition Empl	of e	employment)?	es I	Ž N
d work	ers capabilities									(Undates V	ae []	_
ck the	box to indicate the injured work	er is r	elea	fo se	ction 3B. work as o	the date	a of	thic c	van	Manus	/~	ctio
If yes, please check the box to indicate that the injured worker is released to work as of the date of this exam. Proceed to section to please indicate when the injured worker could not do the job held on the date of injury for this period of restricted duty. Please estimate when the injured worker should be able to return to the job held on the date of injury for this period of restricted duty.												
se indicer can per can	eate the possible return to work perform simple grasping with: perform repetitive wrist motion we perform repetitive actions to open king prescribed medications for pry: Yes No *Drive N.	date Left vith: [ate for	har	id Daft hai	Right hand od Right or motor would in a common to the common to the common the common to the common the co	nay retu D Both Hand D hicles whis clain ritical joi	irn t l Bo ith: n, ca b tas	th □Le un the	eft fo inju	le and approp	t □ ely:	Both
O F	Address And the second		6		NAME OF TAXABLE PARTY.		N (O F	C	Contract Con	N	0
4-1	AND A STREET,	5						2 25-			1	
1 24	Type/keyboard				A STATE OF THE PARTY OF THE PAR	And the second second	12.0	40 to 100	5		-	H
1	Work with cold substances	1. 35			41 - 60 lbs	-		4	7,0	61 to 100 lbs.	+	
		20.0	C 1 1 1 1 1 1 1 1 1 1 1 1 1 1 1 1 1 1 1	4 10 10 10 10 10 10 10 10 10 10 10 10 10								i 1
	eck the ctions, es \(\text{ \	ack the box to indicate the injured work octions, can the injured worker return to see No beautiful notions. Can the injured worker return to seek the box to indicate that the injured eck the box to indicate that the injured octe when the injured worker could notion when the injured worker should be abled in the injured worker is not released to the former posse indicate the possible return to worker can perform simple grasping with: If can perform repetitive wrist motion were should be abled in the injured worker is not released to the former posse indicate the possible return to worker can perform repetitive wrist motion were should be abled in the injured worker is not released to the former posse indicate the possible return to worker is not released to the former posse indicate the possible return to worker is not released to the former posse indicate the possible return to worker is not released to the former posse indicate the possible return to worker is not released to the former posse indicate the possible return to worker in the injured worker in the injured worker in the injured worker return to injured to indicate the injured worker return to injured to injur	ack the box to indicate the injured worker is rections, can the injured worker return to the fives \(\text{No} \) \(\text{No} \) \(Deck the box to indicate that the injured worker could not do the coate when the injured worker could not do the injured worker should be able to rectain the injured worker should be able to recta	ack the box to indicate the injured worker is released to the box to indicate the injured worker return to the full does No one injured worker return to the full does No one injured worker return to the full does not the injured worker could not do the job when the injured worker should be able to return Proceed to section 3C. Which of the activities listed below the injure rise indicate the possible return to work date: For can perform simple grasping with: Left bares can perform repetitive wrist motion with: Left bares acompanion thand is: Left Right or can perform repetitive actions to operate foot of the injure of the injured worker is taking prescribed medications for the allow machinery: Yes No *Drive: Yes No No ? Prive: Yes No Reach above shoulder Type/keyboard	ack the box to indicate the injured worker is released to citions, can the injured worker return to the full duties of the citions, can the injured worker return to the full duties of the citions, can the injured worker return to the full duties of the citions. The injured worker could not do the job held of the injured worker should be able to return to the proceed to section 3C. Which of the activities listed below the injured worker is not released to the former position of employse indicate the possible return to work date. For can perform simple grasping with: Left hand are can perform repetitive wrist motion with: Left harders dominant hand is: Left Righter can perform repetitive actions to operate foot controls are is taking prescribed medications for the allowed conactinery: Yes No. Prive: Yes No. Perform the left of the conactinery: Yes No. Perform the left of the conactinery is released to the injured worker return to the full duties of the conactinery is released to the injured worker in the conactinery is released to the injured worker in the injured worker is released to the injured worker	ack the box to indicate the injured worker is released to work as of actions, can the injured worker return to the full duties of his/her joing in the property of the post of indicate that the injured worker is released to work a coate when the injured worker could not do the job held on the date when the injured worker should be able to return to the job held of the injured worker should be able to return to the job held of the injured worker can perfect is not released to the former position of employment but it is indicate the possible return to work date. But can perform simple grasping with: Left hand Right hand are can perform repetitive wrist motion with: Left hand Right hand are can perform repetitive actions to operate foot controls or motor we can be active the possible medications for the allowed conditions in the achieve. The property is actions to operate foot controls or motor we can be active the possible medications for the allowed conditions in the achieve. The property of	cock the box to indicate the injured worker is released to work as of the date oftions, can the injured worker return to the full duties of his/her job held or res \(\text{No} \) wo can the injured worker return to the full duties of his/her job held or reschibe the box to indicate that the injured worker is released to work as of the locate when the injured worker could not do the job held on the date of injured. When the injured worker should be able to return to the job held on the date of injured. Proceed to section 3C. Which of the activities listed below the injured worker can perform (exter is not released to the former position of employment but may return to work date. For can perform simple grasping with: Left hand Right hand Both are can perform repetitive wrist motion with: Left hand Right hand are adminant hand is: Left Right actions to operate foot controls or motor vehicles were is taking prescribed medications for the allowed conditions in this claim machinery: Yes No *Drive: Yes No *Perform other critical job Reach above shoulder OF C Activity NO F C 0-10 ibs. Reach above shoulder 11-20 ibs.	sek the box to indicate the injured worker is released to work as of the date of octions, can the injured worker return to the full duties of his/her job held on the rest in the injured worker is released to work as of the date of injury for the box to indicate that the injured worker is released to work as of the date of injury for the injured worker could not do the job held on the date of injury for the injured worker should be able to return to the job held on the date of injury for the injured worker should be able to return to the job held on the date of the injured worker can perform (even the injured to section 3C. Which of the activities listed below the injured worker can perform (even the inju	sek the box to indicate the injured worker is released to work as of the date of this elections, can the injured worker return to the full duties of his/her job held on the date of the cate when the injured worker could not do the job held on the date of injury for this when the injured worker should be able to return to the job held on the date of injury for this when the injured worker should be able to return to the job held on the date of injury when the injured worker should be able to return to the job held on the date of injury which of the activities listed below the injured worker can perform (even if the river is not released to the former position of employment but may return to average indicate the possible return to work date: "I see can perform simple grasping with: Left hand Right hand Both are can perform repetitive wrist motion with: Left hand Right hand Both are can perform repetitive actions to operate foot controls or motor vehicles with: Left is taking prescribed medications for the allowed conditions in this claim; can the machinery: Yes No Prive: Yes No Perform other critical job tasks as Yes Yes No O F C Activity N O F C O - 10 lbs.	ack the box to indicate the injured worker is released to work as of the date of this example to the injured worker return to the full duties of his/her job held on the date of res \(\) No \(\) eck the box to indicate that the injured worker is released to work as of the date of this example the injured worker could not do the job held on the date of injury for this period when the injured worker could not do the job held on the date of injury for this period worker the injured worker should be able to return to the job held on the date of injury for \(\) Proceed to section 3C. which of the activities listed below the injured worker can perform (even if the retaker is not released to the former position of employment but may return to available indicate the possible return to work date: Proceed to section 3C.	ack the box to indicate the injured worker is released to work as of the date of this exam. Proceed in the poxition of the pox	ack the box to indicate the injured worker is released to work as of the date of this exam. Proceed to sections, can the injured worker return to the full duties of his/her job held on the date of injury (former positives). No can the injured worker return to the job held on the date of this exam. Proceed to locate when the injured worker could not do the job held on the date of injury for this period of restricted duted the injured worker should be able to return to the job held on the date of injury for this period of restricted duted to the injured worker should be able to return to the job held on the date of injury for this period of restricted duted to the injured worker should be able to return to the job held on the date of injury for this period of restricted duted to the injured worker can perform (even if the response to 3B is Now their is not released to the former position of employment but may return to available and appropriate set indicate the possible return to work date. Be can perform simple grasping with: Left hand Right hand Both are can perform repetitive wrist motion with: Left hand Right hand Both are can perform repetitive actions to operate foot controls or motor vehicles with: Left foot Right foot reach is taking prescribed medications for the allowed conditions in this claim; can the injured worker safely: the injured worker safely: Type No Prive: Yes No Prive: No Perform other critical job tasks as defined by any source of the performance of

jured worker name			C	laim number	Date of injury
sability information (If 3B above is "NO	" or dates updated - all 4A fiel	lds, including site/loc	cation if appl	icable must be complet	(Updates Yes \(\) No \(\)
Complete the chart below and function of Diseases (ICD) of the condition is preventing the injury	code(s) for the condition	(s) being treated	due to the	work-related inju	ry/disease, Please indicate
Narrative description of the work-relate	ed allowed condition	lou-n-1-1-10			
mua V8	9.2XXB	1,			Yes □ No 10
Jumbar cetrai	n S39.0	12/19		4. v	Yes D No D
1 00	The state of the s				Yes □ No □
t					Yes 🗌 No 🗍
			211		Yes ☐ No ☐
List all other relevant conditions that	at impact treatment of the	conditions listed	above (e.c	., co-morbidities or	not yet allowed conditions)
			7		
inical findings: You can reference	e office notes in lieux	of writing clinic	al findley	is kelow.	(Updates Yes □ No
The injured worker is progressing: Provide your clinical and objective reason, for the injured worker's de	findings supporting you	er than expected ir medical opinio	I⊡Slowe n outlined	r than expected	- 327 3 Marin
Provide your clinical and objective	findings supporting you	er than expected ir medical opinio	Slowen outlined	r than expected	- 327 3 Marin
Provide your clinical and objective reason, for the injured worker's de	e findings supporting you lay in recovery.	er than expected ir medical opinio	(Slowen outlined	r than expected	- 327 3 Marin
Provide your clinical and objective reason, for the injured worker's de	e-findings supporting you lay in recovery.	r medical opinio	n outlined	r than expected on this form. List t	oarriers to return to work a
Provide your clinical and objective reason, for the injured worker's de	e-findings supporting you lay in recovery. IMI) or well-stabilized) at which the pite of continuing medicals definition above? Yes a fine, please	n medical opinion n no fundamental or rehabilitative	n outlined functional procedure	on this form. List to on this form. List to or physiological of s. Has the work-re	Varriers to return to work and the control of the
Provide your clinical and objective reason, for the injured worker's de eximum medical improvement (M MMI is a treatment plateau (static or reasonable medical probability, in sidisease reached MMI based on the If yes, give MMI date:	e-findings supporting you lay in recovery. In recovery. If well-stabilized at which spite of continuing medical edefinition above? Yes a large if necessary).	ir medical opinion in no fundamental if or rehabilitative in No in in provide the prop	i functional procedure	on this form. List to on this form. List to or physiological of s. Has the work-re	(Updates Yes No lange can be expected with lated injury(s) or occupation of early estimated duration of early
Provide your clinical and objective reason, for the injured worker's de MMI is a treatment plateau (static or reasonable medical probability, in a disease reached MMI based on the If yes, give MMI date: treatment (attach additional sheet of the MMI cate).	e-findings supporting you lay in recovery. IMI) or well-stabilized) at which spite of continuing medical edefinition above? Yes If no, please if necessary).	ir medical opinion in no fundamental if or rehabilitative in No in in provide the prop	i functional procedure	on this form. List to on this form. List to or physiological of s. Has the work-re	(Updates Yes No Lange can be expected with ated injury(s) or occupation g estimated duration of each s, periodic medical treatment
Provide your clinical and objective reason, for the injured worker's de manual	e-findings supporting you lay in recovery. IMI) or well-stabilized) at which the pite of continuing medical endefinition above? Yes fine, please if necessary). portive freatment to maintain profits program can be tailored worker a candidate for your layers.	n no fundamental if or rehabilitative in No in provide the property this or her level of gram for an eligible around an injure cational rehabilita	I functional procedure cosed treat	or than expected on this form. List to this form, List to or physiological of s. Has the work-related the ment plan, including the reaching MMI. The orker who needs at restrictions and manager focusing on related to the content of the processing on related to the content of t	(Updates Yes No No No No No No No No No N
Provide your clinical and objective reason, for the injured worker's de reason, for the injured worker's de manual	e-findings supporting you lay in recovery. IMI) or well-stabilized) at which the pite of continuing medical endefinition above? Yes fine, please if necessary). portive freatment to maintain profits program can be tailored worker a candidate for your layers.	n no fundamental if or rehabilitative in No in provide the property this or her level of gram for an eligible around an injure cational rehabilita	I functional procedure cosed treat	or than expected on this form. List to this form, List to or physiological of s. Has the work-related the ment plan, including the reaching MMI. The orker who needs at restrictions and manager focusing on related to the content of the processing on related to the content of t	(Updates Yes No Lange can be expected with ated injury(s) or occupation g estimated duration of each (Updates Yes No Sistance in safely returning to provide job seeking skills on to work?

I certify the information on this form is correct to the best of my knowledge. I am aware that any person who knowingly makes a false statement, misrepresentation, concealment of fact or any other act of fraud to obtain payment as provided by BWC, or who knowingly



INTELLIGENCE CENTER CERTIFICATE OF ONLINE TRAINING OHIIO NARCOTTICS

PRESENTED TO

Tommy Schneeman

For attending the 2022 ONIC Law Enforcement Drug Summit.

3/2/2022

Benjamin D. Sweez

Benjamin B. Suver, Deputy Director

Ohio Department of Public Safety

HO B

INTY SCHINGE

Short, Vice President COZOI

Dick Meadows, President

Othro NAIRCO

Othio NAVROO

RANGE PROFICIENCY RECORD: SEMI-AUTO PISTOL

Name: B	CHARD SCHNERMAN	34	Agency: _	Structure	s poure	
Weapon ma	ake: block	Model: 6	23	Serial #:	_	
Hits in the p	oreferred area (PA) cou	nt as a plus	s one (+1).	•	2	
Hits in the n	non-preferred area (NPA	A) and insid	le of the silhou	ette outline a	are zero (0).	
Rounds not	fired (NF) are zero (0).			*		
Rounds out	side of the silhouette ou T), or any extra rounds	fired (ERF) are minus 1 (-1).	≪ ⊊	
Stage 1	PA: NPA:	_ NF:	MISS:	_ OT:	ERF:	
Stage 2	2 hits in the preferred					
	PA: NPA:	NF:	MISS:	_OT:	ERF:	
Stage 3A	PA: NPA:	_ NF:	MISS:	_OT:	ERF:	
Stage 3B	PA: NPA:	_ NF:	MISS:	_OT:	ERF:	
Stage 4	PA: NPA:	_ NF:	MISS:	_OT:	ERF:	
Stage 5	PA: NPA:	_ NF:	MISS:	OT:	ERF:	
Stage 6	PA: NPA:					
Subtotals:	25		MISS:	_OT:	ERF:	
Total: 25 (PASSING IS A MINIMUM OF 20)						
Date tested: Failed:						
Tested by: _	P. Campbell Par Ceplell	REQ#: _	04529	Exp:	1/03/2023	
OHIO PEACE OFFICER TRAINING ACADEMY						

Semi-Auto Pistol Qualification Course Effective: July 1, 2017

GLOCK CERTIFICATE

Armorer's Course - 8 Hrs



Patrick Campbell

Joseph Parent III
Director of Training

Valid until 5/20/2024

Patrick Campbell
GLOCK Certified Armorer

RANGE PROFICIENCY RECORD: PATROL RIFLE/CARBINE

Name: _	ZICHALI))	SCHMEEN	nan		Agency: _	STRUTHERS	
Weapon	make:	ARM	LITE	Mode	I: AR	15	Serial #:	
Hits in the	e prefer	red a	rea (PA) o	count as a	a plus on	e (+1).		
Hits in the	e non-p	referr	ed area (I	NPA) and	l inside o	f the silhoue	ette outline a	re zero (0).
Rounds r	not fired	(NF)	are zero	(0).				
					, , ,	off the targe e minus 1 (t (MISS), fire -1).	d over the
Stage 1	PA:	<u>Z</u> NI	PA:	NF:	MISS: _	OT:	ERF:	5 5
Stage 2	3 hits i	in the	head circ	le or hip	circle			
	PA:	<u>Z</u> NI	PA:	NF:	MISS: _	OT:	ERF:	Head Miss:
Stage 3	2 hits i	n the	preferred	area, on	e hit in th	e head circ	le or hip circl	е
	PA:	3 NF	PA:	NF:	MISS: _	OT:	ERF:	Head Miss:
Stage 4	PA: _	2 NI	PA:	NF:	MISS: _	OT:	ERF:	
Stage 5	PA:	L NE	PA:	NF:	MISS: _	OT:	ERF:	
Stage 6	PA:	<u> </u>	PA:	NF:	MISS: _	OT:	ERF: _z	
Stage 7	PA:	<u>S</u> NF	PA:	NF:	MISS: _	OT:	ERF:	
Subtotals	: _2	0			MISS: _	OT:	ERF:	Head Miss:
Total:	20	(PAS	SING IS	A MINIMU	JM OF 16	6)		
Date test	ed:	11/	06/2	Pas	ssed:	V	_ Failed: _	
Tested by		£.b	Angle LACADEMY	ll REG	Q#: <u>(</u>	4529	Exp: <u></u>	1/03/2023

Patrol Rifle/Carbine Qualification Course Effective: April 1, 2019

RANGE PROFICIENCY RECORD: SHOTGUN

Name: 13	SCHARD	Saturer	W	Agency:	STRAHER	5
Weapon ma	ke: Mosse	iac .	Model: _ <u></u>	70	Serial #:	
Hits in the p	referred are	ea (PA) cour	nt as a plus	s one (+1).		
Hits in the n	on-preferre	d area (NPA), but insid	de of the silhou	ette area ar	e a zero (0).
Rounds not	fired (NF) a	re a zero (0))			
Hits outside (OT) and ex	of the targe tra rounds f	et outline (MI ired (ERF) a	SS), off of tre a minus	the target (MISs 1 (-1)	SS), fired ov	er the time limit
Stage 1	PA: 2	NPA:	_ NF:	MISS:	_OT:	_ERF:
Stage 2	PA: _2	NPA:	_NF:	MISS:	_OT:	_ERF:
Stage 3	PA: _2	NPA:	_NF:	MISS:	_OT:	_ERF:
Optional slug					16	
Stage 4	PA: 2	NPA:	_NF:	MISS:	_OT:	_ERF:
Total:	8	PASSING S	SCORE – 1	100% HITS		
Date tested:	11/0	6/21	Passed:	/	_ Failed:	-
Tested by: _	P. CA.	mpbell Ogstrall	REQ#:	04529	_ Exp: <u></u>	V03/2023

OHIO PEACE OFFICER TRAINING ACADEMY

RANGE PROFICIENCY RECORD: SEMI-AUTO PISTOL

Name: <u>V</u>	JCHAM)	SCHNEETAAN		Agency: _	STRUTHERS	_
Weapon m	nake: <u>6</u>	ock Mo	del: <u> </u>		_ Serial #:	£3
Hits in the	preferred a	rea (PA) count a	s a plus on	e (+1).		
Hits in the	non-preferr	ed area (NPA) a	nd inside of	f the silhou	ette outline are zero (0).	
Rounds no	ot fired (NF)	are zero (0).			aa11	
		silhouette outlin extra rounds fire	,	-	et (MISS), fired over the (-1).	
Stage 1	PA: <u>3</u>	NPA: NF:	MISS: _	OT:	_ERF:	
Stage 2	2 hits in	the preferred are	ea, one hit i	n the head	circle or hip circle	
	PA: <u>3</u>	NPA: NF: _	MISS:	OT:	ERF: Head Miss:	
Stage 3A	PA: <u>4</u>	NPA: NF: _	MISS:	OT:	_ERF:	
Stage 3B	PA: 4	NPA: NF: _	MISS:	OT:	_ERF:	
Stage 4	PA: <u>6</u>	NPA: NF:	,MISS:	OT:	_ERF:	
Stage 5	_	NPA:NF:				
Stage 6	_	NPA:NF;	MISS: _	OT:	_ERF:	
Subtotals:	~	•			_ERF: Head Miss:	
Total:	LS (PAS	SING IS A MINI	MUM OF 20	D) -	- •	
Date teste	d:	106/21 F	Passed:	V	Failed:	_
Tested by:	PoCA	nobel F	REQ#: _ <i>(</i>)	4520	Exp:	_
	Caller	Courland				

OHIO PEACE OFFICER TRAINING ACADEMY

Date	Training Topic	Haus	Schneeman
	Threshold	X	Jointeeman
	Threshold, Shield and Approach	x	
	Basic First Aid and Trauma	 ^	_
	Advanced Building Clearing OPOTA	-	
	Opposite doors, Danger Areas, Weapon retention		_
	First Aid, Threshold Clearing, Scenarios	-	
	First Aid, Point and Danger Areas, T Hallways		
	First Aid, Danger Areas, Threshold, Landings,	-	
		x	
03/27/31/17	Everything First Aid Danger areas Thresholds Onnesing doors	 ^	
	First Aid, Danger areas, Thresholds, Opposing doors		
	Vehicle take downs. Stops	x	
	Range-Qual on MPX, transition and vehicle shooting	<u> </u> ^	_
	Vehicle Take downs/ entry danger areas and threshold		-
08/14 to 08/18 2017	Basic Swat/ Tactical Operator course OTOA	ļ	_
	approach, corner fed and center fed, shield, weapon ret	Х	
	OPMED training	Х	
	Open/closed doors, Medical	Х	
	Medical, OPLAN, Doorways	х	
	See Calendar SWx2 and 4 hr Training.	X	
	Entry Training	X	
	Range-Qual on MPX, transition and vehicle shooting	Х	
7/10/2018	Point Blank Shield Training		
0/44/0040	MED/OPLAN/UC/CS Protocol/ Actions at breach/Weap		
8/14/2018		X	_
	SW 509 Francisca		
	Point Blank Shield Training		
	SW 3041 Frederick		
	Entry Training		_
09/19/20/2018	High Risk Vehicle Stops		
	SW 266 1/2 First St	ļ	
	Entry Training	 	
	SW 33 Brockway		
	142 Lilburne		
	SW Poland Ave	Х	
	Entry Training		
	SW 36 S Schenley		
	Entry Training	Х	
12/11/2018	YSU Training Police Academy		
12/11/2018	Beloit Fire Dept Meth Training		
12/17/2018	SW 5259 S Saratoga	Х	
1/7/2019	215 Creed St	х	
1/8/2019	Entry Training		
01/09/19 to 01/11/19	Level A Training		
	Level A Training SW 756 Caledonia	х	+
			+
1/15/2019	SW 3213 South Av	Х	

.

02/05/06/2019	Trauma Management		1
	Entry Training	x	
	sw 531 Garfield	X	†
	Martinez surveillance and stop	x	
	Training CRT		
	Bloomer Entry Training		-
		_	
	Bloomer Entry Training SW 205 Greely	_	4
4/4/2019	Poland/Struthers Patrol training (15 students 5		
04/16/17/19	instructors)		
0 1, 20, 21, 20	Poland/Struthers Patrol training (17 students 5		
05/01/02/2019	instructors)		
5/3/2019	Narcotics 40 students 1 instructor		
05/16/17/2019	Mobile Operations	Х	
5/3/2019	SW Austintown		
6/3/2019	SW485 Four mile	х	
	SW Hampton Inn Atown		
6/4/2019	Training		
	SW 3520 Nielson	х	
	SW 52 Fairview		
	SW 707 Palmer		
	Training Less Lethal.		
	538 Cleveland SW	х	
	2831 Dearborn SW	x	
	Range /Qual MPX/ Façade	x	
08/19 to 08/23/2019	Basic Swat/ Tactical Operator course OTOA	x	
08/26/ to 08/30/2019	Active Shooter Instructor		
08/26/ to 08/29/2019	High Threat CQB Instructor		
	Rifle range. Entry training	x	
09/23/24/2019	Member agencies (20 students 5 instructors)		
9/25/2019			
	3514 Dover SW	x	
	Entry Training	X	-
	SW 4384 Mahoning Ave		
	Liberty SW Altier		+
11/0/2019 11/18/2019 to	SHOW ST PRINT		
11/20/2019	Tactical Team Leader Course		
11/26/2019	MVLETF Trailining Day	x	
	YSU Training Police Academy		
	MVLETF Trailining Day		
	YSU PD Room clearing training		
	MVLETF Training Day		
	190 E. Midlothian Blvd. SW		
	135 N. Roanoke Ave. SW		
	5202 Oakcrest Ave.	x	

1/27-1/31/2020 AI	LERRT Active Shooter Instructor Training (40hrs)		
2/5/2020 M	IVLETF Medical Training	X	
2/12/2020 16	609 Bancroft Ave. SW	Х	
2/15/2020 10	01 Ridgeway SW	Х	
2/27/2020 45	54 Wilkinson Ave. SW	Х	
3/11/2020 M	IVLETF Training Day		
6/17/2020 M	IVLETF Range	Х	
7/21/2020 Sł	hield training Liberty PD 6 people		
07/30/31/2020 A	dvanced Firearms		
08/03-08/06/2020 A	ctive Shooter Training 17 people		
9/30/2020 Ra	ange training		x
10/08/09/2020 A	dvanced Plain clothes Pistol Course		x
10/13-10/16/2020 H	ligh Threat Vehicle Engagment		
11/25/2020 M	AVLETF Training Day		X
1/20/2021 M	IVLETF Training Day	Х	X
2/23/2021 M	IVLETF Training Day		
	IVLETF Training Day	Х	
	//VLETF Training Day		X
04/21-22/2021 Ta	actics Training		
04/28-29/2021 Ta	actics Training		
5/19/2021 M	IVLETF Training Day		
5/20/2021 YS	SU Academy Drug Familiarization		
6/22/2021 M	IVLETF Range day		x
07/12 to07/16/2021 Pi	istol Range Instructor		
07/20 to 07/22/2021 Si	imunition instructor		
08/02-04/2021 Ri	ifle Instructor		
08/17-19/2021 Sy	panish for LEO		
9/7/2021 A	ctive Shooter		
10/12/2021 M	NVLETF Range Training		
10/19-20/2021 H	TVE/Felony Stops		
11/24/2021 M	NVLETF Training Day		х
12/20/2021 YS	SU Drug Training		
1/25/2022 M	NVLETF Training Day		Х
	SU Drug Training Day		
2/17/2022 M	NVLETF Training Day	N 24 11 2	
	eaver Fire Drug Familiarization		х
	TOA Team Leader		
	IVLETF Training Day		
	ange instruction and qualify		

Sunday, 3/26/2017 - Travel Day

Monday, 3/27/2017

. 4

0900-1100 Check-In FBI Academy (Building 16, Jefferson Building Lobby)

1100-1300 Overview of FBI Academy / Hogan's Alley

1300-1500 Lunch / PT

1500-1700 Hogan's Alley

CRT - Brownstone / Apartments

TFOs - Residential / Motel / Pool Hall / Vehicle Stops - All Scenario Based

1700-1800 Classroom

Tuesday, 3/28/2017

0900-1200 HRT Sikorsky UH-60 Black Hawk Capabilities Briefing/Fly Overs

1200-1500 Lunch / PT

1500-2300 Hogan's Alley

CRT - Residential / Motel

TFOs - Brownstone / Apartments/ Pool Hall / Vehicle Stops (All Scenario Based)

Wednesday, 3/29/2017

0800-1200 HRT Shoot House (CRT Only)

0800-1200 Hogan's Alley (TFOs Only)

1200-1500 Lunch / PT

1500-1700 Hogan's Alley

CRT - Brownstone / Apartments

TFOs - Residential / Motel / Pool Hall / Vehicle Stops (All Scenario Based)

1700-1800 Classroom

Thursday, 3/30/2017

0800-1200 HRT Shoot House (CRT Only)

0800-1200 Hogan's Alley (TFOs Only)

TFOs - Brownstone / Apartments / Pool Hall / Vehicle Stops (All Scenario Based)

1200-1500 Lunch / PT

1500-1700 Hogan's Alley

CRT - Brownstone / Apartments

TFOs - Residential / Motel / Pool Hall / Vehicle Stops (All Scenario Based)

Friday, 3/31/2017 - Check Out / Travel Day

UC/CS Rescue

Concept:

A target has been identified as selling Methamphetamine in the City of Hogan. DTO's have acquired a source that can conduct an introduction with the target. The introduction is to aquire ¼ ounce of methamphetamine. The introduction can occur at any of the locations or inside a vehicle.

Roll players:

A minimum of three roll players. Target, UC and CS. Others can be used as patrons etc. Roll players will be rotated and so will the scenarios. Don't use the same scenario. Change it up.

Scenarios:

- 1- Introduction goes well and UC is able to make a purchase.
- 2- At the introduction the target claims to have a debt owed by the CS. Things escalate but the UC and CS are able to deescalate the situation and depart.
- 3- During the introduction the UC and the target exit and enter a vehicle to conduct the transaction. The introduction can go good or turn bad with the UC and target fighting (no weapons). Roll players to decide.
- 4- UC gives the money to the target. Target departs and enters a vehicle and robs the UC.
- 5- If residential or hotel- The meet goes bad and the target shoots the CS in the leg from a debt that was never paid.
- 6- Meet goes bad and UC shoots the target.
- 7- UC goes down and rescue is needed. UC can be responsive or not.

Cautions:

- 1- Simmunitions can only be used in certain areas. If a no-sims area is used for training, roll players will have to either just point firearms or use the concept of a stabbing. Use the Casper APP and vocalize the actions that occur.
- 2- Safety equipment worn by all.

Vehicle Take Downs

Concept:

- (A) A target has been identified as selling Cocaine in the City of Hogan. DTO's have acquired a source and have obtained two controlled purchases of Cocaine. Intel gained from the buys and CS is that the target will obtain a kilo of cocaine from the post office. Once obtained it is unknown where the target may go. It was decided to take down the target once the package is obtained.
- (B) A target has been identified as selling Cocaine in the City of Hogan. DTO's have acquired a source and have obtained two controlled purchases of Cocaine. Intel gained from the buys and CS is that the target will obtain a kilo of cocaine from an unknown source of supply. The supplier is to come to the residence and drop the Cocaine. The supplier is supposed to obtain monies owed and then depart.

Roll players:

- (A) A minimum of one roll player. Additional roll players can be added for co-conspirators, along with additional vehicles.
- (B) A minimum of two roll players. One supplier and one target. Additional can be added.

Scenarios:

- 1- Target arrives at the Post Office and obtains the package. Take down occurs in the parking lot.
- 2- Target arrives at the Post Office and obtains the package. When the target comes out, he hands the package off to another person in a separate vehicle.
- 3- Target leaves and meets with supplier.
- 4- Supplier arrives meets with target and only supplier leaves.
- 5- Supplier arrives and target gets in vehicle of supplier and both depart.

Cautions:

- 1- Simmunitions can only be used in certain areas. If a no-sims area is used for training, roll players will have to either just point firearms or use the concept of a stabbing. Use the Casper APP and vocalize the actions that occur.
- 2- Safety equipment worn by all.

Residential/Commercial Entry

Concept:

A target has been identified as selling heroin in the City of Hogan. DTO's have conducted three controlled purchases and obtained the probable cause for a search warrant. The target is known to carry a handgun. CCH consists of narcotic sales, felonious assaults, weapons offenses.

Roll players:

A minimum of one but can use up to three. One being the main target and the other two can be either customers or co-conspirators.

Scenarios:

- 1- Target is compliant and gives up in one of the rooms, or comes to door. Additional roll players do the same.
- 2- Target (S) stays outside and upon approach of Officers, Target (S) run inside the residence. Target(s) hide and wait to be found.
- 3- Target(s) establish positions inside in Danger Areas. Target(S) shoot if given the opportunity.
- 4- Target(s) engage Officers upon entry.
- 5- Target(S) engage Officers on approach of the building.
- 6- Target(s) are compliant when Officers enter. One roll player is a heroin user and overdosed inside. That roll player is to be unconscious.

Cautions:

- 1- Simmunitions can only be used in certain areas. If a no-sims area is used for training, roll players will have to either just point firearms or react more aggressively.
- 2- Safety equipment worn by all.



Austintown Firing Range Basic SWAT Qual June 12th, 2018

OBJECTIVES:

- 1. Officers will effectively engage targets with both handgun and rifle.
- 2. Officers will effectively transition from rifle to handgun and conduct reloads.
- 3. Officers will effectively engage targets on the move.
- 4. Officers will effectively engage targets on the move with close body contact.
- 5. Officers will effectively engage targets from outside the doorway.
- 6. Officers will effectively engage targets on entry into the room.

EQUIPMENT:

- 1. Rifle/handgun and ammunition
- 2. Heavy Vest
- 3. Eye, Ear Protection

SUMMARY:

Officers will be put through a Weapons flow drill prior to loading their firearms. With Officers in full tactical gear they will complete each objective in a safe and consistent manner. Two instructors must be available for safety precautions. Officers must meet each objective before they can move on to the next one. Barricades are to be utilized to simulate a doorway.

CAUTIONS:

- 1. Watch muzzle discipline.
- 2. Ensure Officers are wearing all protective equipment.

OUTLINE: 1. Officers will load three rifle magazines with 2 to 5 rounds each. Handguns will have all magazines fully loaded. Standing at the 9ft distance, Officers will engage targets with rifle. Upon emptying the rifle, Officers will transition to their handgun and engage targets with 2 to 5 rounds. Officers will then conduct a reload of their firearms and conduct the same cycle again. Until ammo is complete for the rifle.

2. Officers (fully loaded magazines) will line up facing outboard from their respective targets, having their weapons in a safe carry position. On the command of "Threat" Officers will look, turn and engage their target. Once the target has been engaged with 2 to 5 rounds, Officers will be told to go back into the carry position, look and turn back outboard. The command of

threat will be issued again and Officers again look, turn and engage. This is to be conducted approx five times.

- 3. Officers are to pair up with a partner. Both Officers are to stack in a line behind each other with their target being directly behind them. The Officer furthest outboard is to have their firearm in a low ready position. The Officer closets to the target should be in a carry position. On the command of "Threat" both Officers are to look and turn. The closest Officer to the target is to engage the target. The furthest outboard Officer will need to look, turn and then move on line with their partner and then engage their target. This will be conducted 5 times and then Officers positions will be rotated. Caution Officers to be in a carry position prior to moving.
- 4. Officers are to be paired up with a partner. Both Officers are to stack in a line behind each other with their target being directly behind them. The Officer furthest outboard is to have their firearm in a low ready position. The Officer closets to the target should be in a carry position. On the command of "Threat" both Officers are to look and turn. The closest Officer to the target is to engage the target. The furthest outboard Officer will need to look, turn and then move to their partner. Paying special attention to having their muzzle forward, close body contact and outboard foot forward. This will be conducted 5 times and then Officers positions will be rotated. Caution Officers to be in a carry position prior to moving.

For the next series of exercises, conduct a weapons free walk through. Instructors will conduct the walk through emphasizing the carry position and movements through the door.

- 5. Position barricades to simulate a door entry. Position a target in three different locations. One in each corner of the range and one in the center. Officers will move adjacent to the barricades and engage the targets from outside while clearing the room from the outside. This exercise is to simulate engaging targets from a doorway.
- 6. Position barricades to simulate a door entry. Position a target in three different locations. One, in each corner of the range and one in the center. Officers will move, as a two man team, adjacent to the barricades and engage the targets from outside while clearing the room from the outside. This exercise is to simulate engaging targets from a doorway. Once the targets have been successfully engaged, Officers will move into the room and reengage the targets. Communication is key on this movement.
- 7. Position barricades to simulate a door entry. The barricades will be in an opposite position from 5 and 6. A target will be positioned in the corner that cannot be seen from the door way. Two Officers will be in position for entry into the simulated room. The first Officer will enter and go in deep enough to make room for the second Officer. Both Officers will then engage the target.

- 8. Officers will load their magazine with 2 to five rounds each. Officers will remain with a partner. The first Officer, to shoot, will provide their magazines to their partner. The first Officer will position them in a kneeling position. On the command of "threat" the Officer will engage their target. The second officer will throw one magazine at a time between the first officer's legs. When the first officer goes empty on their weapon they will need to find the fresh magazine between their legs and do a reload. The concept of this exercise is ensure the officer keeps their eyes forward and conducts a magazine exchange in their upward work space.
- 9. A single officer will be seated inside a vehicle that is placed at the far outer boundary of the south range. The Officer will have magazines loaded at variable amounts of no more than five. Officers can use both rifle and handgun. On command officer will exit the vehicle and move rapidly towards the first barricade and engage targets. The officer will continue to move using barricades and engaging targets while being harassed by one AI. There must be a second AI to monitor safety. Concept is to conduct reloads while behind barricades and conduct weapon transitions during movements.



Austintown Firing Range Simunition Vehicle Exercise June 12th, 2018

OBJECTIVES:

- 1. Officers will effectively engage targets from the rear passenger seated position of a vehicle.
- 2. Officers will communicate with each other during their dismount.
- 3. Officers will correctly utilize the vehicle for cover and concealment

EQUIPMENT:

- 1. Simunition handgun
- 2. Heavy Vest
- 3. Full face mask, Ear Protection

OUTLINE:

1. An Officer will be seated in the rear passenger compartment of a vehicle. The vehicle will be parked at an angle to a target vehicle. To simulate a vehicle take down. With the vehicle being a side takes down. The target vehicle will contain several colored balloons, placed in both the front and rear of the vehicle. The instructor will call out a color and the Officer will engage the balloon.

Concept: The capabilities of the rear seat Officer when covering the dismounting driver.

CAUTIONS:

- 1. Watch muzzle discipline. Pay attention to the parts of a vehicle and where the muzzle is. Particular attention to the brace between the doors and the steering wheel.
- 2. Ensure Officers are wearing all protective equipment. Full face masks, hearing protection etc.



Austintown Firing Range
Live Fire Vehicle Exercise
June 12th, 2018

OBJECTIVES:

- 1. Officers will effectively engage targets from the front driver and passenger seated position of a vehicle.
- 2. Officers will communicate with each other during their dismount.
- 3. Officers will correctly utilize the vehicle for cover and concealment

EQUIPMENT:

- 1. 9mm MPX SIG/ M-4 Rifle/ Handgun
- 2. Heavy Vest
- 3. Safety Glasses, Ear Protection

OUTLINE:

1. Officers will be in a seated position of a chair. Weapons will be empty and cleared by instructors and adjacent Officers. Officers will then stay in the seated position and draw their handgun from the holster. Officers will then obtain a good sight picture of a silhouette target that is approx 5 feet in front of them. After several practice draws, Officers will then load a

full magazine for their handgun and re-holster. Instructors will continuously emphasize muzzle discipline and the elements of the draw. At the command Officers will then draw and engage their target, from the seated position. Officers will fire 2-4 rounds each time and then re-holster. They will then reengage the target at the Officers own pace, until out of ammunition.

2. One vehicle will be placed on range (South). Two targets will be placed in the front of the vehicle. One target to be placed off the front hood (driver's side) and the second target adjacent to the first. One target for each shooter. Officers will be seated in the front passenger compartment, next to each other. An instructor will be assigned to each Officer. Officers will utilize their duty weapon. Ensure that all side windows are down. On command, Officers will engage their prospective targets from inside the vehicle. Officers will then communicate to each other with one as cover and other dismount. Once the second Officer dismounts the exercise is over. Cautions (Be aware of muzzle location and direction).

CAUTIONS:

1. Watch muzzle discipline. Pay attention to the parts of a vehicle and where the muzzle is. Particular

attention to the brace between the doors and the steering wheel.

2. Ensure Officers are wearing all protective equipment. Full face masks, hearing protection etc.

MVLETF Range Training

August 2019

0900-1000	MPX (9MM) Qualifying: (Kaschak, Hyshaw, Whited, Shea, Buhala, Skovira, Haus, Altier, Wilson, McGlynn, Heinz.)
1000-1030	Handgun Fundamentals: ALL
1030-1130	Weapons Flow, Two man Movements: ALL
1130-1230	<u>Lunch</u>
1230-1500	Façade: All
1500-1600	Clean Up: ALL

Note: The **FAÇADE** consists of steel targets and barricades. The focus is shooting, moving and communicating. It will be done with two and four man teams. The main focus is weapons flow and handgun fundamentals.

MVLETF Range Training (Rifle) September 2019

0900-0915	Safety brief
0915-1000	Load (Press check) and Weapons flow
1000-1030	Move and shoot
1030-1115	Transition Rifle to Handgun
1115-1215	Lunch
1215-1515	Façade
1515-1600	Clean Up.

Note: The **FAÇADE** consists of steel and paper targets and barricades. The focus is shooting, moving and communicating. It will be done with two and four man teams. The main focus is weapons flow and rifle/handgun fundamentals.

MVLETF Range Training

June 2020

0900-0930	Rifle Qualifying: (Kaschak, Wilson and Haus)
0930-1000	Weapons Flow Rifle and Handgun
1000-1130	Shooting Drills (Aim Small Miss Small)

- Handgun drill. Load round in chamber, eject
 magazine and place into holder. At a distance of 20
 ft fire the one round. Handgun will cycle and now
 be empty. Dry fire the round and check for control.
 Do a reload drill and then drop magazine and place
 in holder and do the same drill.
 - a. 6 rounds in magazine
- Multiple targets (scanning/transitioning)
 Target color and number will be called out by instructor. Officers will be facing away from targets.
 - a. Handgun full loads
 - b. Rifle 2 round, 4 round, 6 round
- 3. Circle Drill
 - 2-3 rounds at small circle with rifle, transition and 2-3 rounds handgun in large circle. Distance of 15 feet.
 - a. Full mags rifle and handgun.
- 4. 3 target staggered on timer. Shoot through the cut out hole. No shots on paper
 - a. Rifle (2) 6 round magazines
 - b. Handgun (2) 6 round magazines

1130-1230 <u>Lunch</u>

1230-1500 **Façade:** All

1500-1600 Clean Up: ALL

Note: The **FAÇADE** consists of steel targets, vehicles and barricades. The focus is shooting, moving and communicating. It will be done with two and three man teams. Weapons flow is a must. If a malfunction occurs it is on the Officer to transition or conduct a reload. Cover is a deciding factor. The team cannot move until the firing point is completed. Officers can help each other.

- Start with the trunk drill. Rifles will be set in trunk and set with a malfunction. Officers will clear their malfunction and then engage targets. Once the first round is fired the timer starts. Set this up at the North Bay. Make sure Officers use the vehicle pillars for cover.
- 2. Move to barricade and engage paper targets in the north bay. Using the rifle, two to the chest one to the head.

 Remember the Mechanical off set.
- 3. Shift to North Berm, going left to right. Engage steel tree with rifle.
- 4. Next point is the two hostage targets. With rifle
- 5. On far east end engage small circle steel plate with rifle, 2 rounds. The rifle is to be placed on table and abandoned. Must be cleared and on safe.

- 6. Moving from east to west with just handgun. Clear the doorway. Set barricades up to simulate a doorway. Engage two steel targets.
- 7. From barricade engage hostage targets, handgun only.
- 8. Move to next mark and engage the steel tree.
- 9. Last will be the 6 plate steel targets. When the last target falls, the timer stops.

Officers Whited and Grymberg will be instructors and one of them must travel with the team. Safety is a priority and focus on weapons handling. Officers waiting to go through the exercise will stage at the connex building.

MVLETF Range Training

September 2020

0900-0930	Safety Brief and paper work
0930-0945	Weapons flow
0945-1020	Discussion about mechanical offset and zero check.
1020-1030	Break
1030-1130	Drill 1

- Load one magazine with 15 rounds
- At the ten foot line fire one round then switch rifle to other side and fire one round. Continue to switch sides for all 15 rounds.

Drill 2

- Load three magazines with 3 rounds each.
- From high ready, At the 15 foot line fire two to the chest one to the head, transition to handgun and fire two to three rounds at chest. Reload rifle and run drill again. Go until all rifle magazines are empty.

Drill 3

- Load one magazine with 12 rounds.
- From low ready, Fire onto 3 targets 2 rounds each target then follow up with two more rounds of handgun. Run drill twice.

Drill 4

- Load one magazine with 15 rounds
- From low ready, Fire one round on the left target, two rounds on center target, three rounds on right target, four rounds on center target, five rounds on left target. Time shots and deduct for misses.

1130-1230 <u>Lunch</u>

1230-1500 <u>Façade:</u> All

1500-1600 <u>Clean Up:</u> ALL

April 17-18, 2019 and May 1-2, 2019 Dobbins Elementary / Austintown's Range

<u>Day 1</u> - Dobbins Elementary School

Safety Briefing

- No live fire ammunition or weapons capable of firing live fire ammunition are allowed in the Dobbins Elementary School. Personnel who visit Dobbins Elementary School for training or other matters must secure live fire ammunition and weapons in their vehicles. All personnel will be checked to assure compliance upon entry or re-entry.
- 2. All weapons will be handled as live fire weapons. Training weapons will only be fired in scenarios when their use is indicated by script or by appropriate judgment exercised by the participants. Weapons will be loaded and unloaded in a safe manner. Weapons will also be carried in a safe manner.
- 3. No weapons should be fired within one foot (12 inches) of a human target. No contact shots are allowed.
- 4. All activities in a training scenario will cease whenever one of the emergency signals is heard. The emergency signal used during this training will be CODE RED. This situation, when an emergency signal is heard, will be referred to hereafter as a cease fire. Upon initially hearing a signal for cease fire, all participants or role players, hold physical moment (unless movement is necessary to secure an unsafe environment or ensure that weapons are safely secured), and await further instructions from the Scenario Evaluator. Any Scenario Evaluator, observer, participant, or role player who observes an unsafe condition is to immediately signal a cease fire. Some examples of unsafe conditions that would require an immediate cease fire are any person observed within 50 yards of the training scenario who is without eye protection: any live fire ammunition or weapon capable of firing live ammunition is observed; any situation that is causing injury or believed to cause injury to any participant, role player, observer, or bystander; or any situation that is likely to cause damage to personal property.
- 5. All participants in training and role players should wear a minimum of the following safety equipment whenever they are involved in a training scenario: approved full face protection that provides wrap around protection, eye protection; throat protection that covers the neck and throat; gloves or other hand protection that leaves no exposed skin on the hands; groin protection; and clothing that leaves no exposed skin.
- 6. All participants are jointly responsible for the cleanup of the training area to include picking up brass, picking up expended projectiles, and cleaning marking agent from the building. Clean up all water bottles, coffee cups, and any/all other trash.
- 7. Treat every weapon as if is loaded. Know the status of your weapon. Do not point the muzzle of the weapon at anything you do not wish to shoot. Do not place your finger inside the trigger guard until you have made the conscience decision to pull the trigger. Be sure of your target, background, and foreground and beyond.


April 17-18, 2019 and May 1-2, 2019 Dobbins Elementary / Austintown's Range

Medical Plan

- 1. Officer Whited and Officer Gillette will tend to medical needs.
- 2. Officer Whited's black Chevrolet pickup truck will be the emergency evacuation vehicle if needed.
- 3. If EMS is summoned, someone will be posted outside of Dobbins Elementary School to guide them to the scene.
- 4. Medical kits will be located in the gym area.
- 5. St. Elizabeth Hospital (Boardman Campus) will be utilized if needed. The address is 8401 Market Street Boardman, Ohio 44512.

What you need to bring

- 1. Duty belt that you wear while on duty *without weapons and ammo*
- 2. Bullet proof vest that you wear while on duty
- 3. Comfortable clothing that covers all exposed areas
- 4. Eye protection
- 5. Full face protection that provides wrap around protection Poland Twp. Officers, if you were issued a mask bring it. Struthers Officers, if you do not have a mask we will provide one for you.
- 6. Throat protection
- 7. Gloves or other hand protection
- 8. Groin protection
- 9. Lunch, snacks, water and/or other beverages



April 17-18, 2019 and May 1-2, 2019 Dobbins Elementary / Austintown's Range

Day 2 - Austintown's Range

Safety Briefing

- 1. Muzzle management: Always keep your muzzle pointed in a safe direction.
- 2. Trigger finger discipline: Always keep your finger off of the trigger until you are on target and ready to fire.
- 3. Know the status of your firearm.
- 4. Identify your target and what is around it.
- 5. Proper ear protection and proper eye protection are required to be worn at all times while on the firing line.
- 6. Bullet proof vests are also required to be properly worn at all times during this training, with the exception of a break in training or lunch break.
- 7. When clearing firearms, always check both visually and physically to see that it is unloaded.
- 8. Follow all and any additional specific safety guidelines provided by the instructors. You are expected to use good judge, and to refrain from attempting any exercise which you may not be able to perform safely, based upon your own ability, equipment, prior training, or physical condition.
- 9. The instructors of this training course have the expressed authorization to not allow an individual to participate in any given exercise the participant has displayed he/she may not be able to complete in a safe manner based upon his/her own ability, equipment, prior training, physical condition, or any other reason deemed to be a safety risk.
- 10. All participants are jointly responsible for the cleanup of the training area to include picking up brass, and picking up expended projectiles. Clean up all water bottles, coffee cups, and any/all other trash.
- 11. Treat every weapon as if is loaded. Know the status of your weapon. Do not point the muzzle of the weapon at anything you do not wish to shoot. Do not place your finger inside the trigger guard until you have made the conscience decision to pull the trigger. Be sure of your target, background, and foreground and beyond.
- 12. Officer Mark Gillette is designated the Firing Range Safety Officer and will be considered the Officer in Charge regardless of Department Rank.

April 17-18, 2019 and May 1-2, 2019 Dobbins Elementary / Austintown's Range

Medical Plan

- 1. Officer Whited and Officer Gillette will tend to medical needs.
- 2. Officer Whited's black Chevrolet pickup truck will be the emergency evacuation vehicle if needed.
- 3. If EMS is summoned, someone will be posted at the end of the range's driveway to guide them to the scene.
- 4. Medical kits will be located in Officer Whited and Officer Wilson's vehicles.
- 5. St. Elizabeth Hospital (Youngstown Campus) will be utilized if needed. The address is 1044 Belmont Avenue, Ohio 44504.

What you need to bring

- 1. Duty belt that you wear while on duty with duty weapon and magazines (unloaded)
- 2. Bullet proof vest that you wear while on duty
- 3. Comfortable clothing for climate
- 4. Eye protection
- 5. Ear protection
- 6. Lunch, snacks, water and/or other beverages



January 2021 training

Topics: Weapons flow, Room clearing, three man teams

Location: 215 McClurg rd Boardman

Equipment needed: Simmunition, personal protective gear. Blue gun pistols, Blue bolts, laminated signs, Targets and sharpie marker.

Schedule:

0900-0945	Medical and weapons flow
0945-1030	Room clearing movements as a three man team. Single doors, breaching, multiple rooms
1030-1130	Safety Brief, Simmunition with targets
1130-1230	Lunch
1230-1500	scenarios

April 2021 training

Topics: Medical, Actions at Breach, Shield, UC/CS Rescue, Vehicle Stops

Location: 215 McClurg rd Boardman

Equipment needed: All issued equipment, firearms and safety glasses

Schedule:

0900-0915

Paperwork and safety brief-Whited

0915-0945

Medical- Whited

0945-1045

CS rescue protocol- Whited

- a. Position assignments on OPLAN add Radio
- b. Code word for CS
- c. Police markings (Hanging badge?)
- d. Lights and siren
- e. Radio jurisdiction/Ambulance?
- f. First on scene
- g. Actions at breach.

Vehicle Stops

- a. Danger Cues
- b. Approach/Call Back
- c. Felony Stops
- d. Vehicle Protection
- e. Capability of weapons
- f. Know the condition of your firearms

1045-1115 Weapons flow-Whited

- a. Individual Officers doing weapon flow on command with threat engagement. Rifle and Handgun
- b. Team weapon flow all directions drill. Front, left, right, rear. Using targets

1115-1300 Scenario: Whited

- a. Safety brief will be re-briefed and searches conducted.
- b. Assign roll players and brief them on their tasks and actions.
- c. Brief Officers on OPLAN
- d. Conduct scenario
- e. AAR
- f. Rotate Officers in different positions and go through scenario again.

MVLETF Training Sign In

Printed Name	Signature	Date
ROS WUTED	1	=> 4×0·2
BRIAN SIMMON	Bn 0/2	- 4.200
Jeff Kaschall	7e	4-201
Wich Arcoras	Seit 1	- 4-20m2
JACK SHEN	Jack Stran	4-20-
BRIAN HEINZ	15-15	4-20-2
TOMINY Schleen	The	1 134202
EDWARD GRYMBERG	Elms Dr	1/ 470-2
LEE STALNAKER	Micha	mt 4/20/
		1 1

•		

MVLETF Range Training

June 2021

0900-0915	Safety Brief
0915-0945	Weapons Flow- Rifle and Handgun, Reload drills- Rifle and Handgun. All dry Tactical and Combat
0945-1100	Shooting Drills (Aim Small Miss Small)

- 1. Transition Drill. Officers will load 3 rifle magazines with three rounds each. Three full magazines for handgun. From high ready, At the 15 foot line fire two to the chest one to the head, transition to handgun and fire two to three rounds at chest. Reload rifle and run drill again. Go until all rifle magazines are empty.
- 2. The proper demonstration, on how to clear a malfunction, will be shown
- Shooting positions Squat and Kneeling. Discussion will be made on reasons for positions and demonstrations will be conducted.
 Officers will load all mags full.
 On command Officers will shoot in position called. Instructors will jam officer's rifles.
- 4. Under vehicle shooting. Demonstrate how to shoot under a vehicle and reasons for it. Have officers fire a few rounds with the rifle in the under vehicle shooting position.
- Moving as a two man team.
 Place cones spaced in a line approx 10 feet apart.
 Officers will move and engage targets. Officers will

move around each other and use the commands of "Moving and Move" Task multiple targets for each engagement.

1100-1200 <u>Lunch</u>

- 1200-1230 With vehicles in a static display, Officers will be shown the weapons flow and reloading around vehicles. In addition the squat and shooting under the cars will be practiced.
- 1230-1315 Demonstration will be conducted of the ballistic properties of the pillars of the vehicle. A demonstration of the projectiles going through a windshield and porting will also be shown.
- Alphabet Soup- Vehicles will be set up on the north range. Full safety inspection will be conducted by instructors. Paper targets will be strategically placed in positions. Officers will move and engage target as they are called out by the instructor. A safety officer will be assigned with the officer. Stress will be applied to show the officer that they can work through anything to stay in the fight. After each iteration, instructors must clear the range and inspect vehicles for jagged edges and dangers.
- 1430-1515 Alphabet Soup Two man- Same scenario as above only with two man teams. Safety officers will be assigned to each officer. Second officer will stand off of main range and safety officer will monitor the application of a tourniquet. Once the tourniquet is correctly applied that Officer can join the partner and help in the fight.

After each iteration, instructors must clear the range and inspect vehicles for jagged edges and dangers.

1515-1600 **Clean Up:** ALL

MVLETF Range Training November 2021

0900-0915	Safety Brief
0915-0945	Medical/Tourniquets
0945-1045	Operational planning, CS/UC rescue protocol (new guys) Shield and Breach assignments Breach and Cover
1045-1200	Doors/hallways/Stairways and Landings
1200-1230	Clean Up: ALL

Summer ma ~

MVLETF Range Training

January 2022

0900-0915	Safety Brief
0915-0945	Medical/Tourniquets
0945-1015	Weapons Flow, Transition Drills and Reloading
1015-1200	Scenarios
1200-1230	Clean Up: ALL



Mercy Health Police Department Training Center Sign In Sheet

01-25-222.
Date: - 19871. Training:

Sign	Kasar Horan			Man Son Mind	120	Jane	19/1	The Contraction of the Contracti	Stoll Stoll	14 4.C.	777		
Print	Kasar Maan	Gus Louws	LOG WATTED	ADAM GRYMBERLE	Typone Hysymu	LEE STALNAVER	Chars annusso	Jan Splen	HA Monthson	Burn HEINT	Towns Schneenen		

Tuesday 11/06/2018 training

Topics: Weapons flow, Medical, Doorways, Hallways, stairways, Operational planning.

Location: South side Annex

Equipment needed: Simmunition, personal protective gear. Blue gun pistols, weed wacker string, Laminated signs, Airsoft rifle and ammunition,

Safety measures: Have a room that all ammunition and firearms are stored in. Brief all officers that if they enter that room, they must be searched when they come out. Any firearms that are carried out and used in training must have the orange string inside. ALL Weapons will be cleared, orange string inserted and then holstered. No one is to participate in any active simmunition training without full face mask. Officers will also wear their heavy vests and gloves will be optional. Have a medical kit and radio at the ready.

Schedule:

0900-0930	Medical and weapons flow
0930-1030	Doorways/Hallways/Stairways
1030-1130	Transition/Façade (Simmunition)
1130-1230	Lunch
1230-1500	Façade/scenario

The primary focus of this training will be the transition from primary weapon to handgun. The façade will consist of numerous rooms. Each room will either have an open door, closed door, inward opening and outward opening doors. Officers will work in pairs, with four officers working as a team. Each pair will begin at rooms adjacent to each other. As pairs, Officers will breach door (If needed), one officer will clear the room while the other officer calls out targets. Inside each room will be a series of targets. Each target will either be a letter or symbol. Outside the room will be a laminated sheet containing a letter and a symbol designating the target to shoot inside the room. The officer engaging the targets will be armed with a rifle and handgun. The officer will have rifle in the ready position. Once the first target is seen the Officer will transition to the handgun (weapon failure rifle). The officer will engage the targets with the handgun. The pair of officers will not remove until both targets have been hit with simmunition marking rounds. Officers can move past the other pair of officers should they not have finished engaging their targets. Should the officer engaging the targets have to conduct a reload the other officer can engage the targets. Shoul, move, communicate and cover.

Wednesday 11/18/2020 Training LUAS ROLLING COLOR

Topics: Weapons flow, Vehicle stops and high threat vehicle engagements


Location: 215 McClurg rd Boardman

Equipment needed: Simmunition, personal protective gear. Blue gun pistols, Blue bolts, Laminated signs, Targets and magic marker

Safety measures: Have a room that all ammunition and firearms are stored in. Brief all officers that if they enter that room, they must be searched when they come out. Any firearms that are carried out and used in training must have the orange string inside. ALL Weapons will be cleared, orange string inserted and then holstered. No one is to participate in any active simmunition training without full face mask. Officers will also wear their heavy vests and gloves. Have a medical kit and radio at the ready.

Schedule:

0900-0930	Medical and weapons flow
0930-1030	Vehicle stops/Felony stops
1030-1130	Simmunition with vehicles
1130-1230	Lunch
1230-1500	Façade/scenario



High Threat Vehicle Engagements/Active Shooter

0700-0715 Paperwork and safety brief

0715-0800 Medical refresher. Tourniquet's. BATH, LCAN etc

0800-0845 Felony Stops. Pre Attack indicators

- Not pulling over all the way
- Leaving Blinker on
- Being overly concerned with seeing Officer
- Moving around inside the vehicle
- Reaching or digging for something
- Repositioning themselves in the seat/prepping
- Keeping brake lights on
- Opening their door

Videos

https://www.youtube.com/watch?v=xthvG3TqvA8

https://www.youtube.com/watch?v=tePGLcYjcVk

https://www.youtube.com/watch?v=Wy1qbLjkJnY

https://www.youtube.com/watch?v=AIOtFbhaPOQ&list=PLSphrVJMHqgN6JN-SkiNxg3xkJA7ph5z&index=47

https://www.youtube.com/watch?v=hRAY8TL600Y&list=PLSphrVJMHqgN6JN-SkiNx-g3xkJA7ph5z&index=46

https://www.youtube.com/watch?v=XNp5OTtssok&list=PLSphrVJMHqgN6JN-SkiNxg3xkJA7ph5z&index=11&t=2s&has_verified=1

https://youtu.be/J6q-47byKkk

https://www.youtube.com/watch?v=SwF7QhBvH3I

Motivate

https://www.youtube.com/watch?v=r6bDxE69mRw&list=PLSphrVJMHqgN6JN-SkiNxg3xkJA7ph5z&index=15

https://www.youtube.com/watch?v=QSKgltq-0Dc&list=PLSphrVJMHqgN6JN-SkiNxg3xkJA7ph5z&index=16&has_verified=1 Conduct search of each Officer to ensure no ammo. Have each Officer do the same with a partner and each officer searches themselves. Three searches must be completed on each officer.

0845-1045 Weapons flow with the addition of kneeling and squatting. Both Handgun and rifle. NO AMMO

- Reload procedures for Handgun and Rifle. Conduct drills around vehicles. No Ammo
- Transition from Rifle to Handgun. Conduct drills around vehicles. No Ammo
- Two-man movements. Line and body block. No Ammo
- Malfunction clearing handgun and rifle.

1045-1130 Have Officers load three handgun magazines and three rifle magazines.

- Live fire. Multiple targets in squatting position. Transition and reload as necessary.
- Live fire. Multiple targets in kneeling position. Transition and reload as necessary.
- Live fire. Body block and line. Transition and reload as necessary.
- During each firing iteration, the instructors will cause a malfunction to the weapon system. Officers will have to identify and clear each malfunction.

1130-1230 Lunch

1230-1315 Vehicle ballistics. Students will be instructed as to what effect the vehicle has on a round. What will the round do entering or exiting the vehicle. More specifically the glass. Have students fire a series of rounds into different portions of the vehicle to show penetration and stoppage (Not all Officers will need to load). Fire into paper targets opposite of pillars and windshield. Safety brief will be reiterated prior to firing.

Conduct safety check of weapons. No ammo

Move to area where vehicles are preset for a felony stop. Go over the positions and where the officer can move for cover. How the officers can use the vehicle as cover and how to squat and kneel. One officer and two officers. Do practical exercises of calling people back to be detained. Reiterate what was shown on the ballistic demo. How to approach the vehicle to conduct a final clear.

1430-1500 Clean up.

Day 2

0700-0715- Safety brief

0715-0745- Weapons flow (no ammo). Weapons and Officers will be inspected by instructors and partners for no ammo (3 time check).

0745-0815- Officers will be shown man down drill. Using the vehicle for cover and how to shoot under the vehicle and when. Officers will practice weapons flow (handgun and rifle) around the vehicles. Kneeling, squatting, man down, reloading etc.

*0815-1015- Scenario #1, Vehicles will be set at various positions on the range. Two will be set up as a traffic stop. Numerous paper targets will be placed throughout range around the vehicles. Each target must have a good back stop with no risk of skipped or deflected rounds. Single Officer Traffic stop will be the engagement. Prior to scenario the Officer will ready their patrol rifle (condition 3) in the back seat of the mock Police cruiser. Officer will begin approach to the suspect vehicle. During the approach the instructor will begin to yell out targets for the student to engage. The student will move around the vehicles and engage the called-out targets. The goal will be for the student to move back to the police vehicle and acquire their patrol rifle. The student will then continue to engage targets with both handgun and rifle. The instructor will initiate weapon failures throughout the exercise to cause stress. One of the many training take away will be addressing a malfunction.

There will be a safety officer assigned to the student with their sole purpose to monitor the students shooting and movements (tripping and weapon flagging). The range must be cleared and reviewed for back stops and potential skip rounds prior to each student's exercise.

*0815-1015- Scenario #2, two vehicles will be set up at the north range. Students will work around the vehicles slowly and engage paper targets. Students will be able to see where their rounds impact and have a better understanding of the mechanical offset.

*Scenario 1 and 2 will be rotated on the hour between groups of students.

1015-1045 Lunch

1100-1300- *Two-man movements. A series of targets will be set up as hostage targets, along with steel targets. Barrels will be placed as barricades. Officers will move as partners and rotate positions after each course of fire. Poor shots will be counted against the team. The exercise will consist of officer movements around each other. Steel targets will be signal to transition to handgun. NO RIFLE ON THE STEEL. Poor shooting will count against the team (Example would be missing target or hitting the hostage.) This is a timed event to add stress.

-*Fighting from inside the vehicle. Students will be inside the vehicle and engage targets that are outside the vehicle. This gives the student an idea of getting their weapon out of the holster and how to control the handgun and engage targets.

*The above scenarios will be rotated on the hour between groups of students.

1300-1430- * A felony stop will be set up. Additional vehicles will be set up again with numerous paper targets. Each target will have letters and symbols painted on them. This scenario will consist of two officers. Each officer will be assigned a safety officer to follow with them as they conduct their engagements. Officers will begin at the rear of the mock cruiser. Their rifle will be in the back seat in condition 3. The start of the scenario will begin with the instructor calling out targets. Officers will move throughout the vehicles and engage the called targets. Reloads and weapons malfunctions will be addressed as they occur. The range must be cleared and reviewed for back stops and potential skip rounds prior to each student's exercise

- * Steel Tree Exercise- Students will compete with each other on the steel trees.
- * The above scenarios will be rotated with one two man team going through the felony stop scenario every ten minutes.

1430-1500- back brief and clean up.

Round count

500 Handgun

500 Rifle

Instructors:

Whited

Grymberg

Smith

Sweeney

Hevener

Heinz



Certificate of Completion

This certificate is presented to

Tommy Schneeman

Self-Aid/Buddy-Aid for the Patrol Officer For successfully completing

Matthew Babika, EMT-T, NRAEMT

12/07/2021, Boardman PD Course Date & Location

Instructor

To: Chief Roddy

From: Patrolman Schneeman

Subject: Narcotics Confrence

Chief Roddy,

I'm writing this letter requesting I be able to attend the Narcotics Conference in Columbus with the Mahoning Valley Drug Task Force. The conference is September 14th and 15th. I've spoken with Sgt. McLaughlin about it and it would be at no cost to the city. If you have any further questions or concerns, please feel free to call me with them.

Thank you

Patrolman Schneeman

R.T. Roddy Chief of Police Struthers Municipal Building 6 Elm Street Struthers, Ohio 44471 Phone: (330) 755-9849 Fax: (330) 755-0540 policechief@cityofstruthers.com www.cityofstruthers.com



Struthers Police Department

November 3, 2021

To: Patrolman R. T. Schneeman

Fr: Chief R. T. Roddy

Re: Misplacement of Arrestee's Property

Ptl. Schneeman,

This letter is in regards to the incident that occurred on Monday, August 9, 2021 when you arrested Loveish Sharma and subsequently misplaced and lost his wallet during the arrest.

Captain Haus received the complaint on October 28, 2021, spoke to Mr. Sharma and basically calmed him down. Captain Haus also explained to me that he has spoken to you in reference to this incident.

I also spoke to Mr. Sharma and explained my viewpoint that we, as police officers, have to have a particular detail to our work. When we are not detailed in our work, mistakes occur. Those mistakes can result in a loss of conviction, a loss of evidence, or worse, a loss of life.

With this being stated, I will be removing one (1) hour of Accumulated Training Time from your books.

Should you have any questions or concerns regarding this, please contact me.

Chief R. T. Roddy